LICENSING COMMITTEE MEETING

Date: Thursday 10 November 2022

Time: 6.30 pm

Venue: Town Hall, High Street, Maidstone

Membership:

Councillors Springett (Chairman), Joy (Vice-Chairman), Brindle, Coates,

English, Fort, Garten, Hinder, Naghi, Parfitt-Reid, Mrs Robertson,

J Sams and Trzebinski

The Chairman will assume that all Members will read the reports before attending the meeting. Officers are asked to assume the same when introducing reports.

AGENDA Page No.

- 1. Apologies for Absence
- 2. Notification of Substitute Members
- 3. Urgent Items
- 4. Visiting Members
- 5. Disclosures by Members and Officers
- 6. Disclosures of Lobbying
- 7. To consider whether any items should be taken in private because of the possible disclosure of exempt information.
- 8. Minutes of the Meeting held on 13 October 2022 1 5
- 9. Minutes of the Licensing Act 2003 Sub-Committee Meeting held 6 8 on 13 October 2022
- 10. Questions and answer session for Local Residents (if any)
- 11. Questions from Members to the Chairman (if any)
- 12. Hackney Carriage Vehicle Licensing Unmet Demand Survey 9 80
- 13. Licence Fees and Charges 2023/2024 81 93

Issued on Wednesday 2 November 2022
Over/:

Continued

Alisan Brown

MAID TONE

INFORMATION FOR THE PUBLIC

In order to ask a question at this meeting, please call **01622 602899** or email **committee@maidstone.gov.uk** by 5 p.m. one clear working day before the meeting (i.e. by 5 p.m. on Tuesday 8 November 2022). You will need to provide the full text in writing.

If your question is accepted, you will be provided with instructions as to how you can access the meeting.

In order to make a statement in relation to an item on the agenda, please call **01622 602899** or email <u>committee@maidstone.gov.uk</u> by 5 p.m. one clear working day before the meeting (i.e. by 5 p.m. on Tuesday 8 November 2022). You will need to tell us which agenda item you wish to speak on.

If you require this information in an alternative format please contact us, call **01622 602899** or email **committee@maidstone.gov.uk**.

To find out more about the work of the Committee, please visit www.maidstone.gov.uk.

MAIDSTONE BOROUGH COUNCIL

LICENSING COMMITTEE

MINUTES OF THE MEETING HELD ON THURSDAY 13 OCTOBER 2022

Attendees:

Committee Members:	Councillors Springett (Chairman), Joy, Brindle, Coates, English, Fort, Garten, Hinder, Naghi, Parfitt- Reid, Mrs Robertson, J Sams and Russell
Visiting Members:	Councillor Kimmance

13. APOLOGIES FOR ABSENCE

Apologies for absence had been received from Councillor Trzebinski.

Councillor English stated that he would need to leave the meeting at 7.30 p.m. due to a pre-existing commitment.

14. NOTIFICATION OF SUBSTITUTE MEMBERS

Councillor Russell was present as a substitute for Councillor Trzebinski.

15. URGENT ITEMS

There were no urgent items.

16. VISITING MEMBERS

Councillor Kimmance was present as a Visiting Member for Item 13 – Vehicle Age Policy Amendment.

17. CHANGE TO THE ORDER OF BUSINESS

The Chairman stated that they intended to take Item 15 – Review of March 2022 Hackney Carriage Fare Tariff Increase before Item 14 – Response to Hackney Carriage Emergency Fuel Crisis Consultation, as it would be more logical to consider the items in that order.

18. DISCLOSURES BY MEMBERS AND OFFICERS

There were no disclosures by Members and Officers.

19. DISCLOSURES OF LOBBYING

Councillors English, Joy, Naghi, Robertson, Parfitt-Reid, J Sams and Springett had been lobbied on Item 13 – Vehicle Age Policy Amendment.

Councillors English, Robertson and J Sams had also been lobbied on Item 15 – Review of March 2022 Hackney Carriage Fare Tariff Increase.

20. ADJOURNMENT OF MEETING

The meeting adjourned between 6.33 p.m. to 6.40 p.m. due to a fire drill.

21. EXEMPT ITEMS

RESOLVED: That all items be taken in public as proposed.

22. MINUTES OF THE MEETING HELD ON 16 JUNE 2022

RESOLVED: That the Minutes of the meeting held on 16 June 2022 be approved as a correct record and signed.

23. MINUTES OF THE LICENSING ACT 2003 SUB-COMMITTEE MEETING HELD ON 16 JUNE 2022

RESOLVED: That the Minutes of the Licensing Act 2003 Sub-Committee meeting held on 16 June 2022 be agreed as a correct record and signed.

24. <u>MINUTES OF THE LICENSING ACT 2003 SUB COMMITTEE HELD ON 8 SEPTEMBER</u> 2022

RESOLVED: That the Minutes of the Licensing Act 2003 Sub-Committee meeting held on 8 September 2022 be agreed as a correct record and signed.

25. QUESTIONS AND ANSWER SESSION FOR LOCAL RESIDENTS

There were no questions from local residents.

26. QUESTIONS FROM MEMBERS TO THE CHAIRMAN

There were no questions from Members to the chairman.

27. VEHICLE AGE POLICY AMENDMENT

Prior to the report's introduction, Jason Brown and Jade Collier addressed the Committee on behalf of Express Cabs.

The Senior Licensing Officer introduced the report, outlining the request received by Express Cabs for a temporary amendment to the taxi vehicle age and mileage restrictions contained within the Hackney Carriage and Private Hire Licensing Policy. The limits were that upon first licence, a taxi vehicle had to be under three years old and have driven less than 30,000 miles, with a six-year-old and fifteen-year-old lifespan for private hire and hackney carriage vehicles respectively.

The Committee were informed that due to the extended wait times for new vehicles, alongside the limitations placed upon newly licensable vehicles, the taxi trade were experiencing a shortage of vehicles. The approach suggested within Appendix 1 to the report was briefly outlined, however it would be too complex to administer.

The Senior Licensing Officer stated that all taxi vehicles had to undergo stringent compliance checks at the Council's nominated garages. The tests assured the vehicle's roadworthiness and appearance, before it could be licensed by the Council.

The Committee expressed support for amending the current limitations on vehicle age and mileage, particularly as the other local authorities within the Licensing Partnership permitted higher ages and mileages across their taxi vehicles. Further, the required compliance testing prevented unsuitable vehicles from being licensed. In response to questions, the Head of Licensing Partnership advised that conducting twice-yearly compliance testing for vehicles, in place of vehicle limitations, would be difficult to administer and increase the cost of the service.

During the debate, Jason Brown was invited to answer questions on the suitability of the range of potential amendments that were under consideration. It was suggested that a four-year entry age, a mileage restriction of 60,000 and exit age of eight years would be suitable to provide greater flexibility whilst maintaining the Council's and the trade's reputation of good taxi vehicles.

In response to questions, the Head of Housing and Regulatory Services confirmed that any permanent amendments to the policy would require a public consultation. A temporary amendment to the policy through a pilot could allow for feedback to be received and presented to the Committee at its conclusion, as both could not be facilitated at the same time.

The Committee felt that a higher vehicle age and mileage for private hire and hackney carriage taxi vehicles for a 12-month period would be appropriate to assist the trade in obtaining vehicles. In order to implement the amendment immediately, a public consultation would be waived.

RESOLVED: That

- 1. The new vehicle entry level requirements as contained within the Taxi Policy 2021-2026, be amended for a pilot period of 12-months only to:
 - Increase the maximum age of new vehicles from three years to four years, with a maximum mileage restriction of 60,000 and implement an exit age of eight years;
- 2. In order to address the situation immediately, a public consultation on the temporary amendments be waived; and
- 3. Following the 12-month pilot period relating to new vehicle entry level requirements, a report be presented to the Committee to consider any resulting implications and next steps.

28. REVIEW OF MARCH 2022 HACKNEY CARRIAGE FARE TARIFF INCREASE

The Senior Licensing Officer introduced the report and referenced the Committee's 31 March 2022 meeting, whereby a six-month review of the previously agreed fare increase would take place given the increased fuel price and cost of living. No

complaints relating to the increased fares had been received since its implementation.

The Committee felt that as no complaints had been received, alongside the previous consideration given to the fare increase at the 31 March 2022 meeting, no further action was required.

RESOLVED: That the current hackney fare tariff remain unchanged.

29. RESPONSE TO HACKNEY CARRIAGE EMERGENCY FUEL CRISIS CONSULTATION

The Senior Licensing Officer introduce the report and referenced the 31 March 2022 meeting of the Committee, whereby a consultation with the taxi trade was agreed, to ascertain if there were any alternative methods to mitigate the effects of the fuel crisis. The responses received were shown within appendices 2 and 3 to the report, with the officers' comments in response contained within point 2.5 of the report.

The Senior Licensing Officer stated that the suggestions received were not suitable in practically addressed the increase in fuel costs, with particular attention drawn to the suggested surcharge which would be difficult to implement. This was due to it being unclear which individual would determine when it should be applied. It was advised that a request for an increased tariff should be made in the usual manner.

The Committee felt that the existing mechanism available to request a fare increase was suitable, and that the alternative options put forward were too complex to implement.

RESOLVED: That having given consideration to the responses received, and the technicalities involved, should the Hackney Carriage Trade feel any increase is necessary, a request for increased fares be submitted in the usual manner.

Note: Councillor English left the meeting at 7.30 p.m. after the considerations of this item.

30. LICENSING PARTNERSHIP ANNUAL UPDATE

The Head of Licensing introduced the report and highlighted the good performance of the partnership, which had not been impacted by home and hybrid working.

In response to questions, the Head of Licensing Partnership confirmed that the other local authorities within the partnership have varying policies, in part due to the varying requirements of each area, and the length of time since the policies' implementation and review. If required in the future, the policies could be reviewed to align with one another where possible.

In response to further questions, the Head of Licensing Partnership stated that licensing should be a self-financing service, with the income generated to cover the service's cost only; an example given was the likely permanent transfer of powers to district council, to issue and monitor pavement licensing at an increase fee to fully recover the service's costs. The Head of Housing and Regulatory

Services provided reassurance that budgetary discussions were ongoing amongst the partnership to ensure best value.

The Committee expressed their thanks to the Officers for the work undertaken and the positive performance achieved. The actions taken across the year to assist the Taxi Trade were highlighted.

RESOLVED: That

- 1. The performance of the Licensing Partnership as contained within the report be noted; and
- 2. The Head of the Licensing Partnership continue to provide an annual update on the Licensing Partnership activity to the Licensing Committee each municipal year.

31. LICENSING COMMITTEE TRAINING PROGRAMME

The Head of Housing and Regulatory Services introduced the report and explained the Constitutional requirement for the Committee to agree a training programme and date by which it should be completed.

The Committee were informed that as there had not been any significant changes in the relevant legislation or case law, only the Committee Members and those wishing to act as Substitute Members that had not previously undertaken training would be required to attend training proposed. The 31 October 2022 had been held as a training date.

The Committee supported the training programme proposed, highlighting the need for potential Substitute Members to be informed of the requirement to undertake training.

RESOLVED: That

- 1. The contents of the training programme as outlined in point 2.4 of the report, be agreed; and
- 2. All new Members of the Committee and those wanting to be Substitutes should complete the training by 31 October 2022.

32. <u>EXPRESSION OF THANKS</u>

The Committee wished to express their thanks to Mrs Jayne Bolas for her assistance at Licensing Committee Meetings in previous years, following her retirement.

RESOLVED: That Mrs Jayne Bolas be sent a letter by the Chairman to express the Committee's thanks for her Service.

33. <u>DURATION OF MEETING</u>

6.30 p.m. to 7.14 p.m.

Agenda Item 9

MAIDSTONE BOROUGH COUNCIL

LICENSING ACT 2003 SUB COMMITTEE

MINUTES OF THE MEETING HELD ON THURSDAY 13 OCTOBER 2022

Attendees:

Committee Members:	Councillors Garten (Chairman), Coates and J Sams.

19. APOLOGIES

There were apologies from Councillor Trzebinski.

20. NOTIFICATION OF SUBSTITUTE MEMBERS

Councillor Coates was present as Substitute for Councillor Trzebinski.

21. ELECTION OF CHAIRMAN

RESOLVED: That Councillor Garten be elected as Chairman for the duration of the meeting.

22. DISCLOSURES BY MEMBERS AND OFFICERS

There were no disclosures.

23. <u>DISCLOSURES OF LOBBYING</u>

There were no disclosures of lobbying.

24. EXEMPT ITEMS

RESOLVED: That all items be taken in public as proposed, except for the Sub-Committee's deliberations which would take place in closed session.

25. STREET TRADING APPEAL - MR CHU

The persons participating at the hearing were identified as follows:

- Chairman Councillor Garten
- Committee Member Councillor J Sams
- Committee Member Councillor Coats
- Senior Licensing Officer Lorraine Neale
- Legal Advisor Helen Ward
- Democratic Services Officer Oliviya Parfitt
- Democratic Services Officer Alanna Randall (Shadowing)

All parties confirmed that they were aware of the Sub-Committee hearing procedure and had each received a copy of the hearing procedure document

The Sub-Committee agreed to proceed in the absence of the objectors and applicant, and confirmed that they had read the papers.

The Chairman Explained that:

- The Sub-Committee would allow all parties to put their case fully and make full submissions within a reasonable time frame.
- The procedure would take the form of a discussion led by the Sub-Committee and they would usually permit cross-examination conducted within a reasonable timeframe.
- Any person attending the hearing who behaved in a disruptive manner may
 be directed to leave the hearing by the Sub-Committee (including
 temporarily) and thereafter they person may submit to the Sub-Committee
 in writing any information which the person would have been entitled to
 give orally, had the person not been required to leave the meeting.

The Senior Licensing Officer outlined the application, stating that two objections had been received.

However, the Licensing Officer noted that applicant had that morning been informed that a second application for an alternative site had been approved, and therefore just before the hearing started, they spoke to the Licensing Officer and said they would not be attending the Sub Committee meeting to pursue their appeal.

The Legal Advisor stated that as neither party was in attendance, and the applicant no longer wished to pursue a street trading consent for the original site, the Sub-Committee could forego deliberating in private if they were in agreement to dismiss the appeal.

The Chairman stated that the Sub-Committee had decided to dismiss the appeal. All parties would be provided with a written decision notice. There was no right of appeal to the Magistrates court.

RESOLVED: That the appeal be dismissed.

The meeting closed at 10.10 a.m.

Minute Item 25



Maidstone Borough Council

Local Government (Miscellaneous Provisions) Act 1982

Notice of Determination of Appeal Against Refusal of a Street Trading Consent

Applicant: Mr Wing Hung Chu

Application: Appeal against the refusal of the Licensing Team to grant a Street Trading Consent to

trade outside 35 Week Street, Maidstone, Kent.

Date of Determination: 13 October 2022

In accordance with the provisions of Part III and Schedule 4 of the Local Government (Miscellaneous Provisions) Act 1982, Maidstone Borough Council has decided to DISMISS THE APPEAL of Mr Wing Hung Chu against the refusal of the Licensing Team to grant a street trading consent.

Immediately prior to the hearing commencing, Mr Wing Hung Chu indicated that he would not be attending, as he had just been notified that a separate street trading consent application had been granted for an alternative licence. He therefore did not want to attend the Licensing Sub Committee to pursue his appeal and he did not provide any evidence in support of his appeal. Accordingly, the Licensing Sub Committee dismissed the appeal.

Signed: Date of Notice: 13 September 2022

Councillor Garten
Chairman of the Licensing Sub-Committee

Licensing

10th November 2022

HACKNEY CARRIAGE VEHICLE LICENSING - UNMET DEMAND SURVEY

Timetable				
Meeting	Date			
Licensing Committee	10 th November 2022			
Executive/Lead Member on the Executive for (Portfolio Name) (select correct option)	N/A			

Will this be a Key Decision?	No	
Urgency	Not Applicable	
Final Decision-Maker	Licensing Committee	
Lead Head of Service	John Littlemore, Head of Housing and Regulatory Services	
Lead Officer and Report Author	Lorraine Neale	
Classification	Public	
Wards affected	All	

Executive Summary

This report advises Members of the findings of the Unmet Demand Survey which has been undertaken with regards to hackney carriage vehicles.

Purpose of Report

To advise Members of the results of the Unmet Demand Survey carried out by Licensed Vehicle Surveys & Assessment (LVSA) part of Vector Transport Consultancy and consider the options open to the Council with regard to maintaining, partially maintaining or removing a limit on the number of hackney carriage licences that are issued..

This report makes the following recommendations to the Committee

1. That Members consider the report submitted by Licensed Vehicle Surveys & Assessment (LVSA) part of Vector Transport Consultancy indicating an absence of any significant demand, and maintain the current limit on numbers.

1. CROSS-CUTTING ISSUES AND IMPLICATIONS

Issue	Implications	Sign-off
Impact on Corporate Priorities	 The four Strategic Plan objectives are: Embracing Growth and Enabling Infrastructure Safe, Clean and Green Homes and Communities A Thriving Place We do not expect the recommendations will by themselves materially affect achievement of corporate priorities. The four cross-cutting objectives are:	Senior Licensing Officer
Cutting Objectives	 Heritage is Respected Health Inequalities are Addressed and Reduced Deprivation and Social Mobility is Improved Biodiversity and Environmental Sustainability is respected The report recommendations do not materially impact on the achievement of the crosscutting objectives 	Licensing Officer
Risk Management	Already covered in the risk section – if your risk section is more than just a paragraph in this box then you can state 'refer to paragraph 5.1 of the report'	Senior Licensing Officer
Financial	The proposals set out in the recommendation are all within already approved budgetary headings and so need no new funding for implementation.	Section 151 Officer & Finance Team
Staffing	We will deliver the recommendations with our current staffing.	Senior Licensing Officer
Legal	Licensing authorities have a discretion to limit the numbers of hackney carriages licensed	Legal Team

	within the district where the authority is satisfied there is no significant unmet demand for hackney services. This decision could be subject to a judicial review and the authority would need to show how it came to any decision in respect of limiting numbers. • The recommendations do not impact	
Information Governance	personal information (as defined in UK GDPR and Data Protection Act 2018) the Council Processes.	Senior Licensing Officer
Equalities	The recommendations do not propose a change in service therefore will not require an equalities impact assessment	Equalities & Communities Officer
Public Health	We recognise that the recommendations will not negatively impact on population health or that of individuals.	Senior Licensing Officer
Crime and Disorder	There is no impact on crime and disorder in accepting the recommendations of the report	Senior Licensing Officer
Procurement	Not applicable	Senior Licensing Officer
Biodiversity and Climate Change	The implications of this report on biodiversity and climate change have been considered and are that issuing additional numbers of licences will result in more carbon emission produced by the additional taxis on the roads. Provision to encourage electric vehicles should be considered and to incentivise new licence for electric vehicles.	Biodiversity and Climate Change Manager

2. INTRODUCTION AND BACKGROUND

- 2.1Maidstone Borough Council is the licensing authority for the Borough in respect of hackney carriages, and for many years it has restricted the numbers of hackney carriage vehicles
- 2.2 The limit currently stands at 48 and there is a discretion for that to continue at this figure provided the Council is satisfied there is no significant demand for hackney services in the Borough which is unmet, the power being contained in section 16 of the Transport Act 1985.

In order that such a position can be evidenced an independent review of demand for the service is needed, and such a survey must reflect the current position and needs updating around every 3 years. The last survey carried out in Maidstone was in 2019 and recommended that no new licences be issued.

- 2.3 The Unmet Demand Survey conducted in 2016 also recommended that no new licences be issued.
- 2.4 The last survey that recommended the issue of further plates was in 2005. It recommended 9 new licences be issued over a 3 year period which was implemented, the last of the plates issued in 2008. There have been no new plates issued since then.
- 2.5 The discretion to retain a limit on numbers is available as are the options to increase the number of licences or delimit numbers.
 - The survey did not find any major issues with the Hackney trade but did identify that out of the 6 ranks surveyed 78% of all hiring's are made from the High Street Rank.
- 2.6 The data from the survey show periods of unmet demand but the level is below that which would be considered to be significant. Therefore, the survey has concluded that there is no significant unmet demand for Hackney Carriages in Maidstone.
- 2.7 The Government believes restrictions should only be retained where it is shown to be a clear benefit to the consumer. The Council should be able to justify their reasons for any retention of restrictions. The Government makes it clear that Local Authorities remain best placed to determine their local transport needs and to make decisions about them in the light of local circumstances.
- 2.8 In November 2003 the Office of Fair-Trading (OFT) issued a report which concluded that authorities that currently limit numbers of licences should end the restrictions. They were of the opinion that maintenance of limits was anti-competitive and against the interests of the consumer. Their findings concluded that restrictions could typically create circumstances that:
 - a) Reduce the availability of taxis.
 - b) Increase waiting times for consumers.
 - c) Reduce safety and choice for consumers.
 - d) Restrict those wanting to set up a taxi business.

Also those restrictions should only be retained if there is a strong justification that removal of the restrictions would lead to significant consumer detriment as a result of local conditions.

The Government also considered that ultimately local authorities remain best placed to determine local transport needs and to make decisions about them in the light of local circumstances. Therefore it is expected that local authorities with quantity controls continue to reassess their own needs and to publish and justify their reasons if they continue to restrict the number of taxi licences that they issue."

2.9 The Law Commission report published in 2014 indicated that they would not recommend the abolition of quantity controls but that they would want the Secretary of State to review the position of the transfer of these licences (the practice of selling onto another person the licence) where authorities have quantity controls.

- 2.10 The Department of Transport report 'Taxi and Private Hire Vehicle Licensing Best Practice Guidance' recommends that quantity restrictions are not imposed but sets out guidance on what an Authority should do if it decides to have in place a regulated number of taxi vehicles.
- 2.11 The more recent report undertaken by the task and finish group in 2018 on Taxi and private hire licensing recommends giving local authorities the ability to cap private hire vehicles as well as hackney carriage vehicles where a need is proven through a public interest test.
- 2.12 Reports commissioned by Maidstone in previous years have indicated that there is no significant unmet demand although there are requests from licensed drivers to obtain Hackney Vehicles and they often state that they are aggrieved that they are prevented from obtaining a hackney carriage vehicle licence due to the maintained limit on numbers.
- 2.13 The Hackney Carriage trade state that licensing more vehicles would affect their livelihoods, but whilst case law has said this must be considered if that takes place it is not in itself a justification for retaining a limit.
- 2.14 The conclusions and recommendations of the 2022 Unmet Demand report prepared by LVSA can be found at **Appendix 1** Part 10 ,page 64 and in brief are as follows:-

Public and Stakeholders

- The public and stakeholders are largely content with the level of service provided by Hackney Carriages.
- Some concerns were raised with respect to services provided for mobility impaired passengers.
- Lack of availability during school run times, primarily related to being able to pre-book services.
- Concern over refusals to take passengers on short journeys and to over charge passengers. (related to a minority of drivers)

Trade

- Lack of space on the King Street rank
- The trade concentrates on the ranks at High Street (outside Lush), King Street and Maidstone East Railways station. It is felt, by the trade, that there is no demand at the other ranks and that they are effectively redundant.
 - N.B. The issue of ranks and their placement has been subject to reports in the past and now the Maidstone East regeneration is complete will need to be revisited however it is not a factor when considering unmet demand in these circumstances.

2.20 A number of mystery shopper exercises were carried out over the course of the survey which tested short fares and the carriage of guide dogs, there were no significant adverse findings for the Maidstone trade except for one instance of a refusal to take a passenger on a short journey and one incidence of over charging, after investigation both drivers received penalty points.

3. AVAILABLE OPTIONS

3.10ption 1 - Maintain the current limit on numbers

The unmet demand survey has established that 48 Hackney vehicles is more than adequate for the level of work available to them and an increase isn't required.

3.2 Option 2 - Issue any number of additional licences as appropriate.

A mechanism would need to be established to determine the number and allocation of any additional plates. However as the survey has established no unmet demand the issue of any additional licences would lead to more congestion and problematic contests for the very limited number of rank spaces

3.3 Option 3 - Remove the limit

Existing businesses would find their investment worthless and may struggle to earn enough money to live. The likelihood is that the taxi trade would be strained and inevitably businesses will fail.

4. PREFERRED OPTION AND REASONS FOR RECOMMENDATIONS

4.1To maintain the current limit on numbers, neither the Council consultation in 2019 or the recent consultation conducted by LVSA has shown any significant demand

5. RISK

5.1 Section 16 of the Transport Act 1985 gives local authorities the power to limit the number of hackney carriage licences provided that the local authority is satisfied that there is no significant demand for taxis which is unmet in its area. DfT best practice guidance requires that local authorities which retain quantity controls carry out unmet demand surveys at least every three years to establish if there is any level of unmet demand. Should the Council carry out an unmet demand survey and find no significant unmet demand then it could lawfully retain quantity controls. We have met the criteria in undertaking the 2022 Unmet Demand Survey.

6. CONSULTATION RESULTS AND PREVIOUS COMMITTEE FEEDBACK

6.1 N/A

7. NEXT STEPS: COMMUNICATION AND IMPLEMENTATION OF THE DECISION

7.1 N/A

8. REPORT APPENDICES

[The following documents are to be published with this report and form part of the report:

• Appendix 1: LVSA 20200 Unmet Demand Survey

9. BACKGROUND PAPERS

N/A





Maidstone – Hackney Carriage Unmet Demand Survey

Final Report

October 2022





EXECUTIVE SUMMARY

Key points

This survey has been conducted by Vector Transport Consultancy on behalf of Maidstone Borough Council.

The survey is intended to fulfil the requirements of Section 16 of the 1985 Transport Act and to address the questions raised in the Department for Transport (DfT) 2010 Best Practice Guidance.

The objectives of the study may be broadly defined as:

- Consultation with major stakeholders
- Consultation with the trade
- Public consultation
- An unmet need survey
- A mystery shopper survey

There were six taxi ranking locations surveyed in Maidstone. The locations of the ranks surveyed were as follows:

King Street
High Street (outside Lush)
High Street HSBC (informal night time rank)
Earl Street Upper
Maidstone East
County Hall (Week Street – informal night time rank location)

Low levels of activity were observed at High Street HSBC and Earl Street Upper.

The majority of Hackney Carriage hires occurred at the rank on High Street, at the junction with King Street, outside the Lush shop. This rank accounted for 78% of all observed hires.

The taxi ranks were surveyed, using video cameras fixed to nearby lamp posts and sign posts, from Thursday morning (16th June 2022) to the following Sunday morning (19th June 2022), in order to capture the busiest periods of the week, along with quiet periods. This ensured that if there is any unmet demand that these are the days when this was most likely to be evident, as passenger waiting delays.

For most of the three days observed, passenger queuing was occasional. There were some persistent queues which formed, to wait for Hackney Carriages at ranks. These occurred primarily at the High Street rank on Saturday night.

The peak deployment of Hackney Carriages was around 67% of the fleet on Friday night.

There was not sufficient capacity in the fleet to cope with peaks in demand at the High Street rank and at the Maidstone East rank. However, during other periods, there was generally sufficient capacity available.



Public consultation was undertaken through questionnaire surveys conducted on street and online. There was some evidence of public dissatisfaction with Hackney Carriage services. Dissatisfaction related to three key aspects of service. These were:

- Lack of availability during school run times and late night on Saturday nights
- Drivers unwilling to accept short distance hires
- Accusations that some drivers try to overcharge

Stakeholder consultation was undertaken with the taxi trade, minority group representatives, licensed premises, the police and Council representatives..

The public and stakeholder consultation feedback indicated that:

- The public and stakeholders are largely content with the level of service provided by Hackney Carriages.
- Some concerns were raised with respect to services provided for mobility impaired passengers.
- Lack of availability during school run times, primarily related to being able to prebook services.
- Concern over refusals to take passengers on short journeys and to over charge passengers.

It should be noted, that the concerns about refusals and over charging were related to a minority of drivers.

Unmet need assessment

Data from the taxi rank surveys was used, together with any indication from the public consultation surveys, of frustration with non-availability of Hackney Carriages, to calculate an Index of Significant Unmet Demand (ISUD).

Some persistent passenger queueing was observed at some ranks. This is an indicator of unmet demand. However, the extent of passenger queueing is assessed in context of all passenger volumes and passenger waiting, in order to derive the unmet demand index.

The ISUD index value calculated from the survey results indicates that the level is below the threshold which is held to indicate that the level of unmet demand is significant.

Trade Consultation

Trade representatives and drivers were consulted to seek their views on the Hackney Carriage trade in Maidstone. The principal issues which were raised by the trade were:

- Lack of space on the King Street rank
- The trade concentrates on the ranks at High Street (outside Lush), King Street and Maidstone East Railways station. It is felt, by the trade, that there is no demand at the other ranks and that they are effectively redundant.

None of the trade respondents indicated that they used the informal rank on Week Street, outside County Hall. This contradicts the survey evidence, which indicates that this informal rank is well used at night.

Mystery Shopper Surveys

Mystery Shopper surveys were undertaken to test willingness of drivers to accept short distance fares and to survey the passenger experience using Hackney Carriages and private hire vehicles in Maidstone. The mystery shopper surveys incorporated solo passengers and a guide dog user survey. Both Hackney Carriages and private hire vehicles were surveyed in the mystery shopper survey. Generally, the passenger experience was good and the licensed vehicles surveyed were clean, in good condition



and well driven. Most drivers communicated well. However, there were some drivers who appeared unhappy with accepting a short distance hire.

All test purchases with a guide dog were successful and in all cases drivers offered suitable assistance.

There was one instance of a refusal to take a passenger on a short journey and one incidence of over charging. These events served to corroborate some of the public consultation feedback.

Conclusions

The primary purpose of this study is to determine whether there is evidence of significant unmet demand. The conclusion is that there is **no significant unmet demand**.

Users and stakeholders are largely content with the service provided by Hackney Carriages. Some users were concerned about lack of availability at times, particularly during school run times and late on Saturday nights. Some users were concerned about refusals to accept short distance hires and about over charging.

Whilst there were periods observed when there was unmet demand, the level of unmet demand was below the level which would be deemed to be significant. Therefore, the survey has concluded that there is **no significant unmet demand** for Hackney Carriages in Maidstone.

There is adequate spare capacity in the fleet to cater for short term fluctuations in demand, such as bank holidays and end of month weekends. There is adequate capacity in the fleet to cater for further growth in demand should it occur. There appears to be more Hackney Carriages in the fleet in Maidstone, than could be sustained by rank hires alone.

There is no significant unmet demand. Therefore, there is no compelling need to increase the number of Hackney Carriage Licences, on the basis of public benefit.

On this basis the authority has discretion in its hackney licensing policy and may either:

- Maintain the current limit
- Issue any number of additional plates as it sees fit,
- Remove the numerical limit





CONTENTS

1	STUDY OBJECTIVES	1
2	BACKGROUND	2
3	BACKGROUND TO TAXI LICENSING IN MAIDSTONE	5
4	TAXI RANK SURVEYS	11
5	PUBLIC CONSULTATION	20
6	STAKEHOULDER CONSULTATION	34
7	DETERMINATION OF UNMET DEMAND	47
8	MYSTERY SHOPPER SURVEY	51
9	RESPONSES TO DFT BEST PRACTICE GUIDANCE 2010	53
10	CONCLUSIONS AND RECOMMENDATIONS	56





1 STUDY OBJECTIVES

1.1 General

This study has been conducted by Vector Transport Consultancy on behalf of Maidstone Borough Council.

The study is intended to fulfil the requirements of Section 16 of the 1985 Transport Act and to address the questions raised in the Department for Transport (DfT) 2010 Best Practice Guidance.

The principle objectives of the study include:

- Consultation with major stakeholders
- Consultation with the trade
- Consultation with the public
- Taxi rank surveys

In addition, a mystery shopper survey was undertaken to test the level of service provided by Hackney Carriages at ranks in Maidstone, for various types of user and to test acceptance of short distance journeys.



2 BACKGROUND

2.1 Definitions

This report refers to Taxis, Hackney Carriages and Private Hire Vehicles. Both Hackney Carriages and Private Hire Vehicles are licensed to operate within the Maidstone Council area.

Hackney Carriages may be hired in three ways. These are; on street hailing, hire at a taxi rank and by telephone or taxi office booking.

Private Hire Vehicles may only be hired through advance booking. This is generally done by telephone or at a Private Hire Vehicle operator's office.

It is common for members of the public to have limited knowledge of the difference between Hackney Carriages and Private Hire Vehicles. Indeed, both types of licensed vehicles are frequently referred to collectively as Taxis. In this report, the term Licensed Vehicle(s) is used as a generic term to encompass both Hackney Carriages and Private Hire Vehicles, though where appropriate, the specific type of licensed vehicle is identified.

Licensed Vehicle operations can often include:

- Independent (often sole trader) owner drivers who only operate at times and on days of their choosing;
- 'Independents' who share their vehicle with one or occasionally more than one other licensed drivers, who do not have a vehicle of their own, meaning the one vehicle can be available up to 24 hours a day, 7 days a week;
- Radio / PDA booking circuits, taking bookings up to 24 hours a day, which
 they pass on to self-employed drivers that sign up to the circuit or
 sometimes drivers that join as a shareholder, where the circuit operates as
 a co-operative. The times drivers operate relate to the demands on the
 circuit. It's also possible that some drivers are members of more than 1
 radio circuit;
- Limited companies operating either Hackney Carriage, PHV based services or
- Both using their own vehicles and employing drivers to operate them on their behalf.

Maidstone Council is the licensing authority for Hackney Carriage and Private Hire operators, drivers and vehicles within their area. They are able to specify the standards they require (over and above the legal minima) for operators, drivers and vehicles, they can regulate Hackney Carriage fares and specify the number of Hackney licenses they issue.

2.2 DfT guidance on Unmet Demand surveys

In 2006 the Department for Transport (DfT) issued Good Practice Guidance to licensing authorities on the Hackney Carriage and Private Hire Vehicle (PHV) industry. This guidance was updated in 2010. It includes advice on the measurement of unmet demand.



Significant Unmet Demand (SUD) has two components:

- Observed or 'patent' demand that which is directly observable
- Latent or 'suppressed' demand that which is released by additional supply.

Where a limit has been imposed, the DfT recommend that surveys be repeated every three years to confirm that unmet demand had not arisen.

2.3 Observed unmet demand

Observed, or patent unmet demand is determined from direct observation of passenger waiting times at representative taxi ranks and at representative times of day. Where the supply of taxis at a particular time and location is inadequate, intending passengers will have to wait until a taxi arrives. Where this waiting time becomes excessive there is unmet demand and where this occurs at a number of locations and for lengthy periods it constitutes Significant Unmet Demand.

2.4 Latent unmet demand

Where potential passengers are deterred from using taxis through the assumption or knowledge that waiting times will be high, these passengers may decide not to travel or use an alternative means of transport. These passengers will not feature in the taxi rank surveys. Therefore to get an estimate of this latent demand an alternative form of survey is required. This generally consists of face to face interviews with pedestrians to enquire about their experience in hiring and using taxis. Such a survey can also provide other information on taxi use.

2.5 Other Surveys

The DfT guidance also recommends that stakeholders such as taxi providers and representatives of groups which rely heavily on taxis are contacted for their opinions on the number of taxis and the possible impact of licence quantity controls.

2.6 Breakdown of the Hackney Carriage trade

Markets and hire methods typically targeted by Hackneys, in the UK, include:

- Public, private and unofficial ranks;
- Flag down/on-street;
- Telephone / radio bookings
- Contract work for statutory authorities such as for education authorities or social services;
- Commercial contract work;
- One off/occasional private hire for individuals or organisations;
- Evening leisure;
- Daytime shopping/social/business;
- Tourism
- Various combinations of the above that 'fit together' in time

Practices vary by location. For example, in some locations, a large proportion of work is serviced by radio bookings or bookings provided through pda's or mobile phone apps, whereas in other areas, work is based on rank based hire.



In some areas almost all of the trade may focus on one particular aspect of the market at the same time (i.e. school contracts) causing there to be unmet demands in other parts of the market at that time.

The market for taxis – both Private Hire Vehicles and Hackneys is therefore influenced by many factors – both on the demand and the supply side. Demand, for example, is influenced by:

- The overall population,
- The extent of car ownership,
- Availability of other transport including public, community and private transport,
- · Levels of mobility impairment and disability,.
- Seasonality,

The extent and hours of the night time economy will affect demand. The market will also be influenced by the supply of Hackney and PHVs, in terms of the quality, affordability and quantity of provision – both perceived and actual.



3 BACKGROUND TO TAXI LICENSING IN MAIDSTONE

3.1 The Maidstone Borough Council area

The mid 2020 population estimate for Maidstone is 173,132. The Borough borders Swale, Ashford, Tunbridge Wells, Tonbridge and Malling Boroughs and Medway Unitary Authority. Maidstone town centre has an active night time economy.

3.2 Council policy context

The Local Transport Plan for Maidstone (Kent Local Transport Plan 4: Delivering Growth without Gridlock 2016–2031) makes no mention of the potential role that licensed vehicles may play in local transport. However, the Maidstone Integrated Transport Strategy 2012 - 2026 does mention the role that licensed vehicles play within the public transport provision in Maidstone Borough. It is recognised within the document that licensed vehicles can reduce the need for car ownership and can help improve access to services in rural areas.

3.3 Licensed vehicle statistics

Historic licensed vehicle numbers are presented in Table 1. This enables a comparison between Hackney Carriage and Private Hire Vehicle numbers to be made. Data has been obtained from Department for Transport Statistics. No 2009 data was available.

Year	Hackney	Private	Total	Driver
	Carriages	Hire	licensed	numbers
		Vehicles	vehicles	
2005	39	320	359	450
2007	45	365	410	398
2011	48	287	335	389
2013	48	223	271	340
2015	48	254	302	426
2017	48	236	384	392
2018	48	201	249	346
2019	48	175	223	308
2020	48	175	223	339
2021	48	135	183	267
2022	48	141	189	259

Table 1 - Historic Licence information

Drivers in Maidstone Borough may be licensed to drive Hackney Carriages, Private Hire Vehicles or Dual Licensed, to drive both types of licensed vehicles. The ratio of drivers to vehicles, in 2022, was 1.37. This statistic corroborates trade feedback, that there is some multi-shift operation of licensed vehicles. It was noted that there was an anomaly in the historic data from 2007, which suggest that there were more licensed vehicles than drivers.



The number of licensed drivers had reduced in recent years. Some trade feedback suggests that some of the licensed drivers are not currently actively driving licensed vehicles. This feature is common nationally, owing to the influence that Covid-19 had, reducing demand for licensed vehicles during the Covid-19 pandemic. As a consequence of Covid-19, some drivers had to find other means of earning an income. Some of these drivers have not returned to the trade. There has also been a trend of reduced numbers of private hire vehicles over several years, prior to Covid-19.

The proportion of Hackney Carriages and Private Hire Vehicles, per 1,000 population (mid 2020 values), for all authorities in the South East region, is presented in Table 2 and Figure 1. Authorities are grouped by those which limit the number of Hackney Carriages and those which do not. These groups are each ordered in terms of increasing proportions of total licensed vehicles per 1,000 population. Maidstone has a relatively low proportion of Hackney Carriages per 1,000 population, compared with other authority areas which apply a limit.



Table 2 - Proportions of licensed vehicles per 1,000 population

Licensing Area	Mid 2020 population estimate	Hackney Carriages	Private Hire Vehicles	Total licenced vehicles	Hackney Carriages per 1,000 population	Private Hire Vehicles per 1,000 population	Total licenced vehicles per 1,000 population
Maidstone [Limited]	173,132	48	141	189	0.3	0.8	1.1
Dover [Limited]	118,514	69	92	161	0.6	0.8	1.4
Test Valley [Limited]	127,163	44	168	212	0.3	1.3	1.7
Tunbridge Wells [Limited]	118,939	107 154	134	241 322	0.9	1.1	2.0
Mid Sussex [Limited] Slough [Limited]	152,142 149,577	103	168 373	476	1.0 0.7	2.5	2.1 3.2
Brighton and Hove [Limited]	291,738	590	395	985	2.0	1.4	3.4
Thanet [Limited]	141,458	92	398	490	0.7	2.8	3.5
Milton Keynes [Limited]	270,203	201	790	991	0.7	2.9	3.7
Havant [Limited]	126,339	36	490	526	0.3	3.9	4.2
Portsmouth [Limited]	214,692	202	721	923	0.9	3.4	4.3
Oxford [Limited]	151,584	107	546	653	0.7	3.6	4.3
Southampton [Limited]	252,872	281	1,025	1,306	1.1	4.1	5.2
Reading [Limited]	160,337	216	660	876	1.3	4.1	5.5
Crawley [Limited]	112,474	123	547	670	1.1	4.9	6.0
Wokingham [No Limit]	173,945	64	78	142	0.4	0.4	0.8
Runnymede [No Limit]	90,327	48	35	83	0.5	0.4	0.9
Spelthorne [No Limit]	99,873	55	49	104	0.6	0.5	1.0
Horsham [No Limit]	145,474	46	115	161	0.3	0.8	1.1
Dartford [No Limit]	114,051 161,123	66 192	70 17	136 209	0.6 1.2	0.6	1.2 1.3
Arun [No Limit] Bracknell Forest [No Limit]	124,165	192	117	172	0.4	0.1	1.4
Rother [No Limit]	96,716	102	34	136	1.1	0.9	1.4
Gosport [No Limit]	84,679	61	65	126	0.7	0.4	1.5
Tandridge [No Limit]	88,542	92	42	134	1.0	0.5	1.5
Ashford [No Limit]	131,018	102	97	199	0.8	0.7	1.5
Mole Valley [No Limit]	87,547	100	33	133	1.1	0.4	1.5
Swale [No Limit]	151,015	181	52	233	1.2	0.3	1.5
West Berkshire [No Limit]	158,465	119	137	256	0.8	0.9	1.6
Adur [No Limit]	64,187	39	66	105	0.6	1.0	1.6
Winchester [No Limit]	125,925	89	120	209	0.7	1.0	1.7
Waverley [No Limit]	126,556	164	49	213	1.3	0.4	1.7
Isle of Wight [No Limit]	142,296	186	54	240	1.3	0.4	1.7
Worthing [No Limit]	110,727	60	127	187	0.5	1.1	1.7
Wealden [No Limit]	162,733	124	161	285	0.8	1.0	1.8
Gravesham [No Limit] Basingstoke and Deane [No Limit]	106,890 177,760	135 43	53 285	188 328	1.3 0.2	0.5 1.6	1.8 1.8
West Oxfordshire [No Limit]	111,758	106	109		0.2	1.0	
Elmbridge [No Limit]	137,215	111	155	266	0.9	1.0	1.9
Surrey Heath [No Limit]	89,204	75	100	175	0.8	1.1	2.0
New Forest [No Limit]	179,649	99	261	360	0.6	1.5	2.0
East Hampshire [No Limit]	123,838	84	176	260	0.7	1.4	2.1
Hart [No Limit]	97,608	138	69	207	1.4	0.7	2.1
Sevenoaks [No Limit]	121,387	158	108	266	1.3	0.9	2.2
Medway [No Limit]	279,142	386	226	612	1.4	0.8	2.2
Vale of White Horse [No Limit]	137,910	249	63	312	1.8	0.5	2.3
Fareham [No Limit]	116,338	147	119	266	1.3	1.0	2.3
Guildford [No Limit]	150,352	143	229	372	1.0	1.5	2.5
Folkestone and Hythe [No Limit]	113,320	219	71	290	1.9	0.6	2.6
Rushmoor [No Limit]	94,387	107	182	289	1.1	1.9	3.1
Chichester [No Limit]	121,508	37	348	385	0.3	2.9	3.2
Eastleigh [No Limit]	135,520	103	350	453	0.8	2.6	3.3
Cherwell [No Limit] Tonbridge and Malling [No Limit]	151,846 132,571	178 140	380 350	558 490	1.2 1.1	2.5 2.6	3.7 3.7
Buckinghamshire [No Limit]	547,060	335	1,724	2,059	0.6	3.2	3.8
Canterbury [No Limit]	166,762	209	425	634	1.3	2.5	3.8
South Oxfordshire [No Limit]	143,782	417	135	552	2.9	0.9	3.8
Hastings [No Limit]	92,554	53	321	374	0.6	3.5	4.0
Eastbourne [No Limit]	103,324	95	325	420	0.9	3.1	4.1
Windsor and Maidenhead [No Limit]	151,273	144	538	682	1.0	3.6	4.5
Woking [No Limit]	100,008	129	370	499	1.3	3.7	5.0
Reigate and Banstead [No Limit]	149,243	90	693	783	0.6	4.6	5.2
Lewes [No Limit]	103,525	120	495	615	1.2	4.8	5.9
Epsom and Ewell [No Limit]	81,003	32	482	514	0.4	6.0	6.3



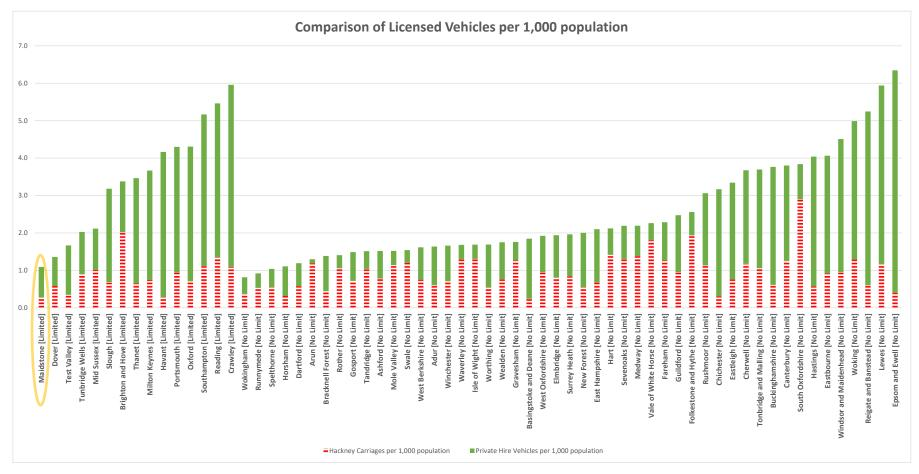


Figure 1 - Licensed Vehicles per 1,000 population



3.4 Rail Passenger growth

Interchange with rail services can be a significant generator of demand for Hackney Carriage services. Therefore, it is worth reviewing changes in rail patronage in railway stations serviced by Hackney Carriages. The two ranks in Maidstone which serve railway stations are Maidstone East Railway Station, and Maidstone West Railway Station. The volume of hires which Hackney Carriage drivers, waiting on the station ranks, can expect, would be anticipated to relate to the volume of passengers passing through the station.

Historic passenger volume trends are presented in Table 3 and Figure 2.

Total annual passenger entries and exits					
	Railway station				
Year	Maidstone East	Maidstone West			
2009 - 10	1,889,886	372,120			
2010 - 11	1,839,396	391,745			
2011 - 12	1,805,500	495,896			
2012 - 13	1,343,900	834,293			
2013 - 14	1,339,752	831,718			
2014 - 15	1,358,356	843,268			
2015 - 16	1,337,663	830,421			
2016 - 17	1,363,702	846,586			
2017 - 18	1,412,954	877,163			
2018 - 19	1,485,492 922,193				
2019 - 20	1,457,950 905,096				
2020 - 21	337,504	209,524			

Table 3 - Historic Rail Passenger Volumes

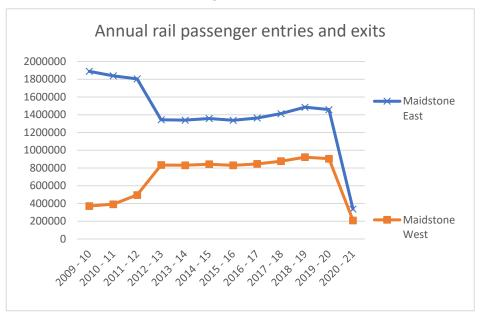


Figure 2 – Profile of annual rail passengers



Prior to 2020, The passenger volumes through Maidstone East tended to grow year on year. The passenger volumes during 2020-21 were significantly lower than in previous years. The drop in patronage was related to Covid-19 lockdown measures, which encouraged people not to travel and work from home where possible.

Data for 2021 – 22 for specific stations, was not available at the time of report publication.

Patronage data for individual rail operating companies was available as quarterly data for each year. The patronage profile for rail operators, presented in Figure 3 (millions of passengers) provides a general indication of the level of patronage recovery.

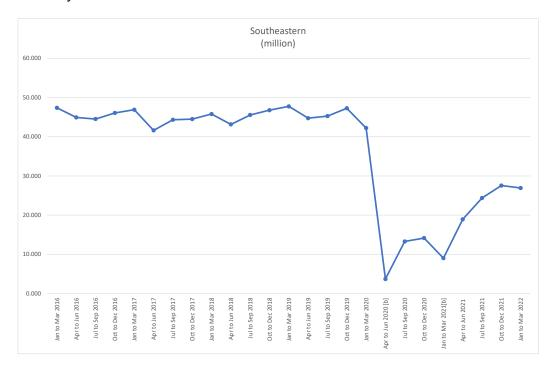


Figure 3 - Quarterly rail operator patronage volumes - Southeastern

The patronage data presented in Figure 3 suggests that passenger volumes have not recovered to pre-Covid levels.

3.5 Fares comparison

Private Hire and Taxi Monthly magazine publish monthly league tables of the fares in Licensing Authorities in the UK. The Tariff 1 fares for a two mile journey (distance costs only) are compared and ranked. The higher the ranking, the more expensive the journey, compared with other authorities. The October 2022 table (the latest available at the time of preparation of this report) indicated that the fares in Maidstone were ranked 22 out of 347 authorities listed, with a fare of £8.00.

In terms of national fares, the highest comparable fare was £13.40 and the lowest £4.40. The mid ranked (position 173) fare was £6.60.



4 TAXI RANK SURVEYS

4.1 Current taxi ranks

There were six taxi ranking locations surveyed in Maidstone. The locations of the ranks surveyed were as follows:

King Street
High Street (outside Lush)
High Street HSBC (informal night time rank)
Earl Street Upper
Maidstone East
County Hall (Week Street – informal night time rank location)

Low levels of activity were observed at High Street HSBC. The rank on Earl Street was used occasionally, for drivers to park their hackney carriages. No hires were undertaken from this rank during the survey period.

The majority of Hackney Carriage hires occurred at the rank on High Street, at the junction with the King Street, outside the Lush shop. This rank accounted for 78% of all observed hires.

The taxi ranks were surveyed, using video cameras fixed to nearby lamp posts and sign posts, from Thursday morning (16th June 2019) to the following Sunday morning (19th June 2019), in order to capture the busiest periods of the week, along with quiet periods. This ensured that if there is any unmet demand that these are the days when this was most likely to be evident, as passenger waiting delays.

For most of the three days observed, passenger queuing was infrequent. However, there were some periods of passenger queueing at Maidsone East Railway Station. These passenger queues generally occurred following the arrival of a train and the subsequent arrival of passengers at the rank. On Saturday night, persistent passenger queues formed at the High Street rank, outside Lush.

The occurrence of passenger waiting is taken into account in context with total passenger volumes observed at all ranks, when assessing the significance of unmet demand.

4.2 Rank survey results

Rank survey results are presented in this section.



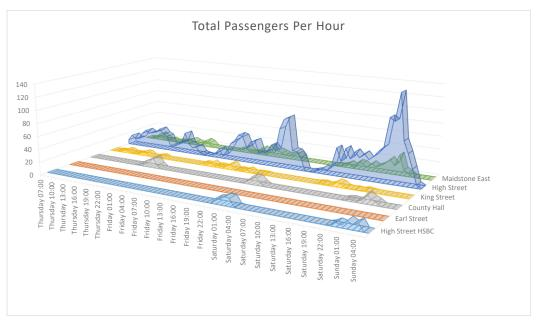


Figure 4 - Passengers per hour at each rank

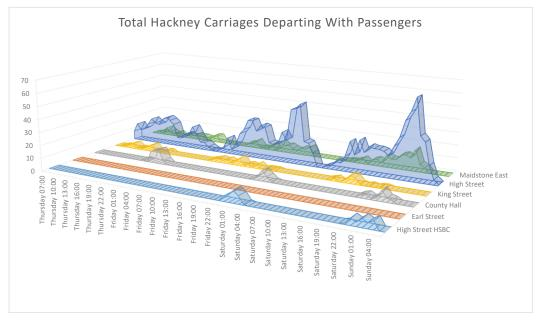


Figure 5 - Hackney Carriages per hour (with passengers)



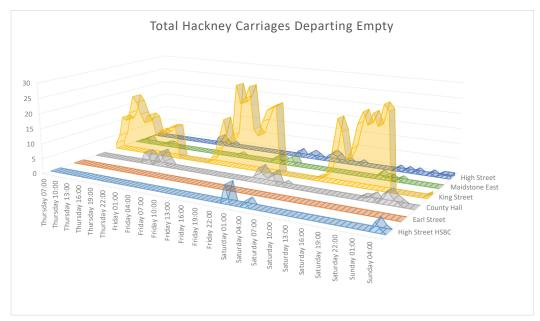


Figure 6 - Empty Hackney Carriage Departures from each rank

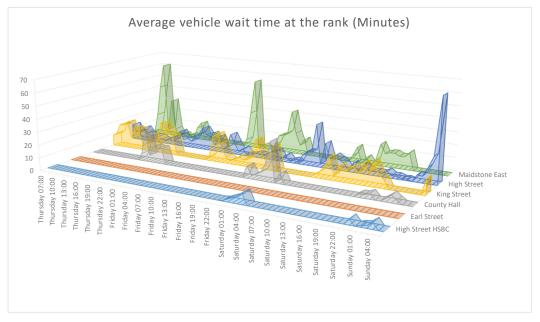


Figure 7 - Average time each vehicle spends waiting at the rank each hour



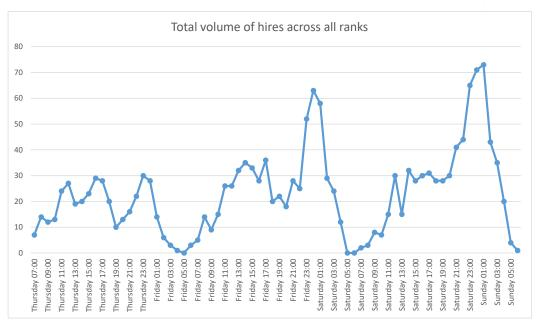


Figure 8 – Total volume of hires aggregated across all ranks per hour

Table 4 – Summary totals Thursday to Friday

Thursday - Friday						
Rank location	Total hackney carriages departing the ranks empty	Total hackney carriages departing the ranks with passengers	Total hackney carriages departing the ranks	Total passengers departing the ranks	Average passengers per hackney carriage	Average vehicle wait time at the ranks per hackney carriage (minutes)
Total for all locations	217	382	599	521	1.4	10
High Street HSBC	0	0	0	0	0.0	0
Earl Street	0	0	0	0	0.0	0
County Hall	17	34	51	42	1.2	11
King Street	190	26	216	29	1.1	14
High Street	5	277	282	381	1.4	6
Maidstone East	5	45	50	69	1.5	15

Table 5 – Summary totals – Friday to Saturday

Friday - Saturday						
	carriages departing the	Total hackney carriages departing the ranks with passengers	Total hackney carriages departing the ranks	departing the	Average passengers per	Average vehicle wait time at the ranks per hackney carriage (minutes)
Total for all locations	313	610	923			7
High Street HSBC	8	26	34	43	1.7	3
Earl Street	0	0	0	0	0.0	0
County Hall	18	17	35	32	1.9	10
King Street	263	32	295	43	1.3	10
High Street	13	472	485	699	1.5	4
Maidstone East	11	63	74	103	1.6	16



Table 6 - Summary totals -Saturday to Sunday

Saturday - Sunday						
	Total hackney carriages departing the	Total hackney carriages departing the ranks with	Total hackney carriages departing the		Average	Average vehicle wait time at the ranks per hackney carriage
Rank location	ranks empty	passengers	ranks	ranks	hackney carriage	(minutes)
Total for all locations	266	684	950	1230	1.8	6
High Street HSBC	4	25	29	41	1.6	3
Earl Street	0	0	0	0	0.0	0
County Hall	14	21	35	38	1.8	2
King Street	234	20	254	23	1.2	11
High Street	9	514	523	958	1.9	4
Maidstone East	5	104	109	170	1.6	7

Table 7 – Summary totals for all three days surveyed, Thursday to Sunday

All 3 days					
	Total hackney carriages departing the	Total hackney carriages departing the ranks with	Total hackney carriages departing the	Total passengers departing the	Average passengers per
Rank location	ranks empty	passengers	ranks	ranks	hackney carriage
Total for all locations	796	1676	2472	2671	1.6
High Street HSBC	12	51	63	84	1.6
Earl Street	0	0	0	0	0.0
County Hall	49	72	121	112	1.6
King Street	687	78	765	95	1.2
High Street	27	1263	1290	2038	1.6
Maidstone East	21	212	233	342	1.6

4.3 Passenger waiting

The profile of passenger waiting across all ranks is presented in Figure 9. The profile indicates that passenger waiting was concentrated on Saturday night.

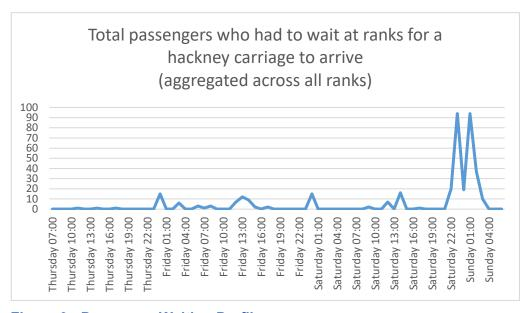


Figure 9 - Passenger Waiting Profile



4.4 Commentary on results

The rank on High Street accounted for 78% of all hires. The rank on King Street functions primarily as a feeder rank for the High Street rank. Therefore, most of the Hackney Carriages departing the rank on King Street, departed the rank empty, to move on to the King Street / High Street rank, outside Lush.

Whilst the High Street rank has two spaces for waiting Hackney Carriages, it was common practice for Hackney Carriages to move off the rank on King Street enmasse late at night (around 23:30) each night and all then queue on the High Street rank, occupying the road space behind and opposite the rank.

The volume of hires observed on Thursday was the lowest of the three days observed. The volume of hires on Friday and Saturday were similar. However, there was a higher peak in demand on Saturday night.

The profile suggests an active night time economy.

4.5 Fleet deployment profile

Sample observations were undertaken, during each hour that each rank was active, to estimate the average time between a Hackney Carriage leaving the rank, following a hire and returning to the rear of the rank. This information, coupled with the hourly volume of hires, enables an estimate of how many Hackney Carriages were active, but not waiting at the rank. A representative estimate of the number of Hackney Carriages active but not at the rank, was calculated for each hour, for each active rank.

To illustrate this process, the following example is used. Say the average time taken to return to a rank, following a hire, is 18 minutes. At the rank, there are 5 hires per hour. Therefore, on average, a hire occurs every 12 minutes (5 per hour). In this example, at the start of the hour, the first hire occurs. After 12 minutes, the second hire occurs, at this point, the first vehicle hired has not yet returned to the rank. So, once the second hired vehicle has left the rank, two vehicles are travelling and not at the rank. After 18 minutes, the first vehicle returns to the rank, leaving one vehicle travelling and not at the rank. After 24 minutes total elapsed time, the next hire occurs and so, once again, two vehicles are travelling and not at the rank. This process continues and the number of vehicles travelling, having been hired, varies between one and two. An average number of vehicles active, away from the rank can thus be calculated as:

(number of hires per period) x (average return time, in minutes)

(length of period in minutes)

=1.5 Hackney Carriages (average)

This calculated number of Hackney Carriages active and away from the rank, can be added to the average number of Hackney Carriages waiting at the rank, to derive the number of Hackney Carriages working from each rank, in each hour.



The calculated number of Hackney Carriages working from each rank, was aggregated across all ranks, for each hour observed.

The number of Hackney Carriages working in each hour is presented in Figure 10 The proportion of the fleet working in each hour is presented in Figure 11.

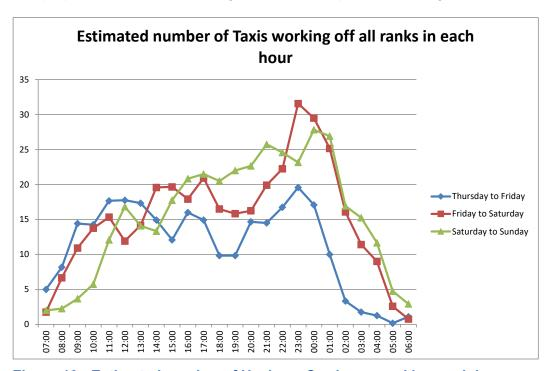


Figure 10 - Estimated number of Hackney Carriages working each hour

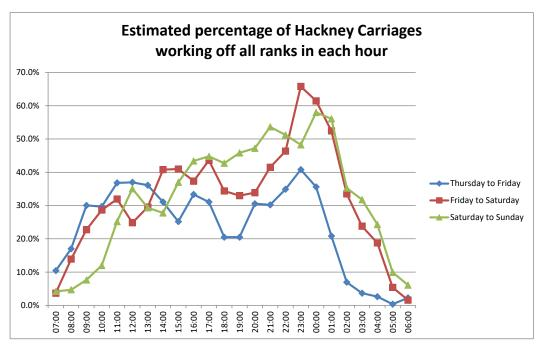


Figure 11 - Estimated proportion of the Hackney Carriage fleet working each hour



As one may expect, the greatest proportion of the fleet was operating on Friday and Saturday nights, during periods of greatest demand. The proportion of the fleet operating during the morning and afternoon on Thursday and Friday was consistent with the responses provided by trade feedback.

The total number of hires observed over the three days of survey, was 1,676. If we divide this total by the 48 Hackney Carriages in the fleet, this averages 35 hires per vehicle over three days. This level of activity (a little more than one hire per hour, assuming average shift durations of around 8 to 10 hours). This level of activity would not be sufficient to sustain the full Hackney Carriage fleet, working full time, on rank based hires alone. Therefore it is likely that either some of the trade are operating on a part time basis, or some also obtain hires through prebooking, either directly or through a private hire operator. Feedback from the trade indicates that some drivers do undertake pre-booked hires derived from sources other than rank hire.

4.6 Comparison with 2019 survey results.

Demand at the Maidstone East Railway Station rank was lower in 2022 than in 2019, on Thursday and Friday. However, on Saturday, the 2022 patronage was higher than in 2019. Over the three days surveyed, the patronage at the Maidstone East Railway Station rank was lower in 2022 than in 2019.

Patronage at the High Street rank (Outside Lust) was higher on each of the three days surveyed, in 2022, than in 2019.

Across all ranks, the total number of hires observed in 2022 was higher than in 2019.

During periods of peak demand on Friday and Saturday nights, there were more hackney carriages working from the ranks in 2022 than in 2019.

4.7 Passenger queuing

Passenger waiting occurred at Maidstone East Railway Station, High Street and County Hall locations.

During weekday daytime periods, occasional passenger waiting occurred, primarily at the Maidstone East Railway Station rank. Passenger waiting generally followed the arrival of a train. On Saturday night, persistent passenger queues formed at the High Street rank.

The incidence of queuing at ranks around Maidstone is taken into account when calculating the Index of Significant Unmet Demand (ISUD).

4.8 Wheelchair users

The number of wheelchair users obtaining Hackney Carriages at ranks, was recorded. This provides a useful insight into how much reliance wheel chair users place on obtaining Hackney Carriages without pre-booking the service.



One wheelchair user hire was observed. The observed hire occurred on the King Street rank.



5 PUBLIC CONSULTATION

5.1 Public consultation questionnaires

A public attitude survey was undertaken using an online survey. A total of 114 responses were received to the online survey.

The terms Hackney Carriage and Private Hire Vehicle are used are used in relation to these specific vehicle types.

Respondents were asked if they had made one or more trips by hackney carriage or private hire vehicle in Maidstone in the last three months. Responses were as follows:

Yes	77%
No	23%

In order to establish a level of respondents' knowledge, regarding differences between how Hackney Carriages and Private Hire Vehicles may be hired, the questionnaire included questions asking respondents to indicate the ways in which a Private Hire Vehicle and a Hackney Carriage may be hired.

20% of respondents indicated methods other than pre-booking, as ways in which to hire a Private Hire Vehicle. The other methods indicated included hailing a passing vehicle, hiring a Private Hire Vehicle waiting on the street or in a car park and hiring one off a rank. In comparison with other surveys, this result demonstrates a relatively good understanding of the differences between Hackney Carriages and Private Hire Vehicles.

The differences between how each type of licensed vehicle may be hired, were explained to respondents within the survey.



Results of the survey are presented in the following tables.

Regarding your last trip in a licensed vehicle, was this a Hackney Carriage or a Private Hire Vehicle?

Response	Proportion
Hackney Carriage	49%
Private Hire Vehicle	45%
Don't know	6%

How do you normally obtain a hackney carriage within this area?

	Proportion
Hired at a rank	63%
Hailed in the street	5%
Booked by telephone	27%
Book online or via a mobile app	5%

For what reasons have you used hackney carriages or private hire vehicles in the Maidstone Borough area? (please list all reasons in the last 3 months)

	Proportion
Medical	18%
Leisure	45%
Work	19%
Education	5%
Shopping	24%

What was the approximate time of day of your last licensed vehicle trip?

	Proportion
Morning	19%
Afternoon	26%
Evening	25%
Night	21%

Regarding your last trip in a licensed vehicle, could you rate the following aspects of the trip with a rating of 1 to 5? With 1 being poor and 5 being very good.

Aspect	Average rating
Cleanliness of the interior	3.8
Cleanliness of the exterior	3.7
General condition	3.7
Driver helpfulness	3.5
Driver appearance	3.6



Regarding your last trip in a licensed vehicle, how much was the fare paid? (Face to face survey)

The most common fares paid were in the range £5 to £15. The average fare paid was £13.53.

How frequently do you travel by Hackney Carriage, as opposed to Private Hire Vehicles in Maidstone Borough? i.e. with a taxi sign on the roof

	Proportion
Never	15%
Less than once a month	41%
A few times a month	20%
Once per month	4%
Once a week	11%
Almost daily	8%

Regarding the number of Hackney Carriages in Maidstone, do you feel there are:

	Proportion	
Not enough		33%
About the right number		31%
Too many		16%
No opinion		20%

What improvements (if any) would you like to see to Hackney Carriages services in Maidstone Borough?

The following suggestions were made. These are listed in descending order of frequency.

Cheaper

More available

Uber / App booking

More ranks

Better customer service levels

Vehicles which are easier to get in and out of.

Newer vehicles

Accept short distance hires

Smarter dressed drivers

Better local knowledge

Cleaner vehicles

Able to pay by card

Move the rank away from King Street

Better signage

Clearer information for the different legal methods of hiring a hackney carriage versus a private hire vehicle.

More women drivers

Maidstone coat of arms on the door



Have you experienced any problems with the local Hackney Carriage service? (indicate as many as apply)

Problem identified	Proportion
No problems experienced	37%
Driver issues	25%
Cleanliness	10%
Position of ranks	12%
Delay in getting a taxi	33%
Price	4%
Estimated price was wrong and worked out double the price of private hire	1%
Expensive	1%
Accessibility - difficult to get in and out of	1%
One of the doors didn't open so had to walk out into busy high street to get in	1%
Design of vehicle	6%
It is frustrating when the bus does not turn up and no taxi's either to get home	1%
Some taxi drivers refuse to take card as they incur a cost. Some refuse to take you as the journey isn't worth their while and would rather refuse to take you and wait for some to come along who	
needs to go further	1%

Respondents were asked to expand on the circumstances of the difficulties that they faced. The following comments were received:

Hardly any hackneys available at 2 or 3 am

When they try charge more than usual.

The taxi drivers are rude disrespectful and have little to no English

Not being able to pay by card

Lack of English

Causing an obstruction to traffic in King Street and parking illegally in the bus lane.

They always claim its time and a half all the time why I choose to use private hire...

I had lost property and I couldn't trace the taxi.

There is not a raised kerb at the High Street Taxi Rank - that is illegal, shame on Maidstone BC for not providing a raised kerb there for wheelchair access.

New style cab with sliding doors. Difficult to use and driver should assist if they are not powered.



Midnight on a Saturday night wouldn't take me home as distance not far and not enough money in the fare. Absolutely disgusting and so very wrong in a time when anything could happen I had to walk home which took me half hour in the dark on my own.

Outside lush, two taxis waiting neither one would take me to Bearsted. I walked to another taxi rank further up the road. Asked the taxi driver would he take us and he said yes. He then said that he saw us get refused a ride through his mirror and said some taxi drivers won't do the small journeys and accept card due to the cost they incur. My concern is if you are in town late at night and could get stranded they don't care. Due to the park and ride and bus cuts I may as well walk into town and get a taxi home as the buses don't turn up and the cost of a one way ride in a taxi is cheaper than a family on a bus.

Pushy. When we told them we would go elsewhere after asked them for a rough price and were told extortionate amount.

Tried to charge a fee for paying by card

Not displaying correct tariff

Tried to get into a taxi and they said no they are not going that way which was weird

I am finding an increasing amount of drivers suddenly have their card machines "are not working". It's very frustrating as we are not encouraged to use cash as a society anymore. This is especially prominent in the evening and I have to try and find a cash point in town when getting off the train at Maidstone East. We all know why they are doing it but If it carries on I will start to use the Apollo mini cab app.

5.45pm High Street rank. 18/08/2022

Rude driver, who obviously didn't want to do a short trip. End of day.

Due to most of their space in the high street being blocked off now. not many park up during the day in fear of getting a parking ticket. Delaying me getting a taxi.

A regular thing has been that many drivers don't always know how to carry wheelchair users safely. I use them due to the unreliability of the bus service to my area. Some will ram the chair if it doesn't go up the ramp right away, some take corners like they're at Brands Hatch, causing my unsecured chair to tip. One occasion I even had a taxi driver say I was too fat for the ramp (I weigh 73kg and have a lightweight manual chair). These are not isolated incidents and happen almost every time, but I don't have much choice if the bus service is now very unreliable (one occasion waiting 2 hours for a bus). This happens regularly.

Taxis were on school run so there was a long wait for one to be free

Last time on my journey when I said I was paying with card they said we only accept cash. When I said that previously I paid by card they said oh it's just not working today. Then I listened as they happily took the next customer who was



paying with card as it was a longer journey. Get rid of Hackney carriages in Maidstone as they are greedy and offer poor service whilst the private firms actually offer a good service.

Taxi booked by phone has not arrived x 2

Some only use app booking this is not acceptable

Had issues with driver about my wheelchair he didn't understand how to load me securely and there was a language problem

Being at Boots and having limited mobility and needing a car that is too far away. [Hackney carriage cannot approach Boots].

Driver tried to charge me twice via apple pay

Drivers are unhelpful, cabs dirty. I'm sure it's not an easy job but they don't appear to have any pride in their vehicles and therefore no value /respect or customers.

When asked to get from Maidstone town centre to School lane via Shepway estate driver still chose to go along Ashford Road which adds another £2-£3 to the journey.

What would encourage you to use Hackney Carriages or use them more often (top two reasons)

Reason	Proportion of
	respondents
Better vehicles	19%
Better drivers	23%
Better located ranks	37%
More Hackney Carriages I could phone	24%
for	
More Hackney Carriages I could hail or	32%
get at a rank	
Cheaper	7%
More competitive pricing vs private hire	1%
card payment	1%
Price	5%
Арр	2%
Council to raise kerb height to legal	1%
limit at Taxi Ranks	
Drivers who will accept your fair even if	1%
it's a short journey	
Safer	1%

Do you consider yourself to have a mobility impairment, or do you know someone who has a mobility impairment?



	Proportion respondents	of
No	6	0%
Yes. Someone I know needs a wheelchair		•••
accessible vehicle	1	6%
Yes. Someone I know needs an adapted vehicle but not a wheelchair accessible		
vehicle		6%
Yes: I need a wheelchair accessible vehicle		4%
Yes. I need an adapted vehicle but not a		
wheelchair accessible vehicle		1%

Are there any locations where you would like to see new taxi ranks?

	Proportion of
	respondents
Yes	32%
No	32%
Don't know / no opinion	35%

If you would like to see new taxi ranks, where should these ranks be?

Union Street, High Street by pizza hut

More in the main town centre

Mote park

In rural areas

Maidstone Hospital

Lower High Street

Maidstone West Station

By the Odeon

St Peter's Street for the shops there and at Eclipse Park.

Earl street

Lockmeadow, Chequers Bus area

Outside Lockmeadow cinema complex

Top of Week Street

Where new things are being built such as the new M&S & Next area. Or over By Smyths toy shop. That way i can get there & get a taxi home.

Barming station

Fremlin Walk area

Pudding Lane kind of area

How would you rate the level of service provided by Hackney Carriages in Maidstone Borough? Please rate from 1 to 5 with 1 being very poor and 5 being Very good.

The average rating was 3.4.



Please choose which one of the following features would do most to improve ranks in Maidstone?

	Proportion of respondents
Seating	13%
Lighting	16%
Shelter	22%
Signage	23%
Don't know / no opinion	22%
Cleaner	1%
Better wheelchair access	1%

What would you say is the principal factor which limits your use of Hackney Carriages?

Jairiages:		
	Proportion	of
	respondents	
Cost	5%	
Lack of availability using Apps	1%	
Lack of availability	5%	
Lack of seating at ranks	1%	
Use buses	4%	

Would you welcome the provision of taxi marshals at ranks?

	Proportion of
	respondents
Yes	10%
No	6%
Don't know / no opinion / n	84%
response	

If you would welcome taxi marshals, what location or locations would be most appropriate for taxi marshals to operate?

Respondents indicated that marshals would be welcome at night, at the following locations:

King street Maidstone East Station High Street



Thinking back to times prior to the spread of Covid-19 and comparing your use of licensed vehicles at that time, do you feel that your use of licensed vehicles now is different to the level of use prior to Covid-19?

	Proportion	of
	respondents	
I use licensed vehicles less now, compared with prior to Covid-	25	%
19		
No difference	61	%
I use licensed vehicles more now, compared with prior to	14	%
Covid-19		

Reasons for using licensed vehicles less now included:

Cost

Reduced availability

Don't go out as much

The wait times are too long

Don't go out so much,

Very many shops, bars and facilities on the High Street & Week Street have shut down. I like many very many other people don't have reason to come into the town centre anymore.

I rarely use Maidstone East train service as I work from home post pandemic.

Reasons for using licensed vehicles more now included:

Lifestyle changes

Cleaner than busses and more reliable.

Because the lack of the park and ride. I'm not sure if there will be a question for this but it is increasing difficult to book a taxi from a private hire company in school time as they all have bookings with schools. You can't get a private taxi any time near the beginning of the school day or end.

Illness has caused me to be unable to drive but need to attend hospital appointment and buses are just too unreliable

My mobility has changed so now need a taxi to save walking so far from bus stops Used to live much closer to town and had own car

Bus service has been cut

My sister is classed as very vulnerable and unable to wear a face mask so it is much safer for her to travel by hackney than go by bus

Because of limited mobility

I've changed jobs and need to be across town quicker than a bus allows

Respondents were asked if they had wanted to hire a hackney carriage in the last three months at a rank or by hailing and given up or made alternative arrangements for travel because none were available?

Respondents who answered yes, were asked to provide further information regarding where and when they had been unable to hire a hackney carriage at a rank. 38% of respondents offered valid locations for where they had been unable to hire a hackney carriage.

Have you wanted to book a Hackney Carriage specifically, as opposed to a Private Hire Vehicle, by telephone or online, for immediate travel, in the last



three months and had to make alternative arrangements because a Hackney Carriage was not available within a reasonable time?

18% of respondents indicated that they had tried to hire a hackney carriage by telephone and none were available.

If the answer to the previous question is yes, how long approximately was

the wait time quoted?

	Proportion	of
	respondents	
Up to 30 minutes		1%
30 minutes to 1 hour		3%
Over 1 hour		6%
No Hackney Carriages available		9%

Do you have regular access to a car?

	Proportion respondents	of
Yes		67%
No		33%

Are you a permanent resident or student in Maidstone?

	Proportion	of
	respondent	S
Yes		86%
Student		2%
No		11%

Is the respondent Male 1 or Female 2

	Proportion of
	respondents
Male	37%
Female	57%
Prefer not to say	4%
Not applicable	1%

Which of the following age groups do you fall into?

	Proportion of
	respondents
16 – 30	23%
31 – 55	42%
56+	33%



Respondents were asked if they had any other comments that they would like to make, regarding Hackney Carriage services. The comments made are listed below:

If hackney carriage drivers conducted themselves a little better, meaning attitude and dress code maybe the public will feel they are more approachable, also some don't accept card, I appreciate there is no bylaw but this is 2022.

Make it like others use of car as Hackney easy to flag down and quicker access, where meets demands

Whenever I go through town I always see at last 10 taxi's waiting at the rank. It seems as though covid has affected a lot of taxi drivers as there is less work for them and they are not busy. A taxi driver told me that they barely make any money and said that it is hard to survive by doing just taxi.

Allow Uber to come to Maidstone "

The only viable answer to this issue is to reinstate Uber's license in Maidstone. Maidstone's own taxi provision is clearly nowhere near sufficient to meet demand and I doubt ever will be - Uber and its competitors are the best alternatives to meet demand and reduce car usage in the town.

Maidstone needs Uber it's just too expensive without it, the loss of attraction to the town is because of this for younger people

More enforcement and stricter enforcement of the regulations is needed and taxis need to stop parking and waiting illegally. Stop them ripping off customers with fake fares

Allow Uber in the borough brings business to the borough and more employment opportunities if there was Uber in Maidstone I'd be a part time driver.

Due to lack of proper signage and no road markings the High Street Taxi Rank does not stand out at all therefore only those people with local knowledge know where it is, visitors and tourists have very little chance whatsoever of ever actually finding the Hackney Carriage Taxi Rank. Visitors and strangers are much more likely to be picked up by uninsured or unlicensed vehicles or else the dodgy minicabs that drive up and down and circle around to steal fares off the street than an actual proper Maidstone Hackney Carriage Taxi actually because of that lack of signage and road markings on the Taxi Rank.

Minicabs from all of the Maidstone based companies race up and down the High Street, Pudding Lane and King Street at breakneck speed ignoring bus lane restrictions to break the law, albeit the speed limit is 20mph, in order to pick up and drop off their fares illegally. To disguise their illicit practice some of those minicabs even routinely unscrew and remove their Licence Plates entirely for the whole duration at weekends, they then screw them back on for weekday use.



Big thank you to the Hackney Carriage Drivers they are definitely much undervalued Key Workers! The provide a fantastic Great service to the whole community.

Please make a sheltered taxi rank at East station / County hall area even if you change the small car park next to Brenchley Gardens into a taxi rank with accessible free phones and shelter.

The shortage of any taxis when school runs are being done needs to be addressed.

Patient transport tend to use private cabs to pick up clients from hospital one day one such driver moaned about how much he was going to get for this journey all the way home drove me mad.

I am grateful for the iconic Hackney cabs in Maidstone as they helped me during covid times when I desperately needed to go to the hospital and they were always there and happy to help whilst the private hire were not available.

Taxi drivers must support single woman with a fare home

It amazes me that regular bus services have been cancelled leaving OAPs without a vital bus service. They have free bus passes and no bus. Those without cars are stranded and can't afford a taxi fare.

Some of these drivers or companies seriously need looking into!

More private hire cabs needed in area. I miss Uber!

Bring back Uber

Cost of private hire and Hackney carriages are making it almost impossible to use them regularly.

I would rather take a Hackney carriage as I feel safer. There are many licenced cabs in Maidstone but feel unsure with some of the drivers.

Maidstone definitely needs more accessible private hire vehicles. Not just wheelchair vehicles.

Some Hackney cabs in cars and black cabs seem old and chuck out a lot of black smoke. Should limit them to say. No older than 4 years old..

The drivers are scruffy, smoke and just sit in cabs on the street. Not approachable

They are way to expensive. I won't get them because of this. Plus a lot of the drivers are very abrupt and rude.



Yes please. Drivers need to be educated on carrying wheelchairs. The older style with the fold out ramps need to be maintained better. The newer style are better, but drivers still don't seem to know how to carry a wheelchair safely. 99% of the time, my chair is unrestrained (mostly because drivers have no idea how to restrain the chair) so when they take corners, I often find the chair tipping. I've reported one, once because after asking several times to take the corners more gently, he continued to take them rough causing my chair to tip and a few times hitting my head on the window (thankfully no injury, but still) the bus service to Penenden heath is worse than ever with buses often not even turning up, so when I'm tired from self propelling round town, Hackney's are often my only choice. Would be nice if drivers knew what they were doing and were a little more polite.

Only that if I'm in town I'll use a Hackney Carriage and if I'm booking, I call Cavalier or Express and their drivers know the area unlike some others.

We're fortunate to have this service but how they make a living with the current fuel prices heaven knows.

If I knew the costs I might consider more"

Give us a proper public bus service not one run so as to look good !,

I do feel that some of the Hackney drivers need more training in loading wheelchair users safely as some don't seem to know how to strap a wheelchair in their vehicle

I am stuck in my house because of limited mobility and can't afford a taxi.

I don't understand the taxi service in town. There have been countless times when a wait for any taxi has been over an hour. As a single female, I don't want to walk home in the dark, but it's either that or go back into the venue I was at. In that time people buy you more drinks or whatever, and you end up on a bender rather than going home. The other thing is that sometimes I get offered a huge minibus, because I'm first in the queue, when there's a whole group of people waiting. It would be better if Uber, bolt, Lyft etc were available

Drivers are rude and not engaged. Cabs are dirty and unreliable. I would not be happy for my elderly mother to use either black cab or private hire as she needs a small amount of assistance/or extra time to exit a vehicle and drivers have so little respect that it would make her feel very uneasy. It would widen / enrich her life if we could use taxis to collect her and take her to town/groups but after a few rude drivers in dirty cars who were unwilling to assist passengers she won't use any local services.

I use Express for Private Hire as the drivers are smart and polite

I don't use taxis much myself but very concerned for an elderly friend who had to give up driving. She would like to use taxis for medical appointments and afternoons out, and can afford to so pretty often. But afternoons out are impossible because all taxis booked for school run and medical appointments often clash with morning school run. No provision for what



must be quite common needs and wishes for a large category of the population.

5.2 Public consultation key features

Understanding of the differences between hackney carriages and private hire vehicles was relatively good.

Hackney carriages were used for around half of licensed vehicle trips and the majority of hackney carriages were hired from ranks. However, a significant proportion of hackney carriage hires are undertaken by telephone bookings.

The ratings applied to different attributes associated with hackney carriages are slightly above average. However, it should be borne in mind that respondents to online surveys are often driven by a desire to highlight a bad experience.

The most popular suggestion for improvements to hackney carriage services was to reduce the cost of using the service. This is fairly common amongst unmet demand surveys.

Availability of hackney carriages was a recurring issue identified by respondents. In particular, availability during school run times and late at night were identified as periods when availability is particularly low.

Some respondents complained that some drivers refused short distance hires and refused to take card payments, or charged extra if a card was used to pay a fare.

The ability to properly secure wheelchairs was raised as an issue by multiple respondents.

Poor language skills was identified as an issue associated with some drivers.



6 STAKEHOULDER CONSULTATION

6.1 Background

In order to gather information from a variety of sources and gather views of the taxi industry and levels of service from different perspectives, consultation was undertaken with a range of stakeholders. These included representatives of groups or organisations which use taxis, or undertake related activities and representatives from the taxi business itself.

6.2 Licensed vehicle trade consultation

An online questionnaire was created and links to the questionnaire distributed to members of the trade.

9 questionnaires were returned from members of the trade.

7 responses were from Hackney Carriage Drivers, 1 response was from someone who indicated that they are involved in the trade but don't normally drive. Another respondent indicated that they don't normally drive.

Responses, where applicable, have been quantified according to the respondent type.

86% of hackney carriage drivers were also hackney carriage owners.

Each driver was asked to estimate, over a year, how many hires they picked per week.

	Up	10	21	31	41	51	61	71	81
	to 10	to 20	to 30	to 40	to 50	to 60	to 70	to 80	to 90
From Ranks				14%	29%	43%	14%		
Flag Downs	86%								
Telephone	71%	14%							
bookings									
Regular	57%	14%							
Contracts									

The responses indicated that drivers undertook a mix of rank hires and pre-booked hires. The mix between pre-booked and rank based hires varied by driver. The incidences of flag down hires was low.



The respondents were asked how many years they have been involved in the licensed vehicle trade in Maidstone Borough. Results are shown below.

	Hackney Drivers
0-3 years	0%
3-5 years	14%
6-10 years	29%
11-15 years	0%
16-20 years	14%
Over 20 years	43%

Do you normally subscribe to a radio circuit, or similar, for bookings:

	Hackney Drivers
Yes	14%
No	86%

Do you have personal clients who call you, text you or otherwise message you directly to hire your services? For example, using a phone number from cards distributed.

29% of drivers indicated that they did have clients who booked their services directly.

Drivers were asked how many hours they worked each week.

Two of the respondents indicated up to 24 hours per day several days per week. Discounting these responses, the weekly hours ranged from 35 to 63 hours per week.

During a typical week, approximately how many journeys do you pick up which require carriage of a wheelchair?

	Hackney Drivers
None	14%
1 – 5	43%
6 – 10	14%
11 – 20	14%
More than 20	14%

Drivers were asked if they had any regular clients who used wheelchairs. 14% of respondents indicated that they did have regular clients who used wheelchairs.

Drivers were asked if, besides wheelchair users, they had any regular clients with mobility impairments

43% indicated that they did have regular clients with mobility impairments.

Drivers were asked whether they were a member of any formal or informal groups to share information about where hackney carriages may be required, such as if you are the last hackney carriage at a rank and a large group has arrived at the rank looking for hackney carriages. For example



WhatsApp group, or Facebook group. If yes, could you tell us about the type of group and how it generally works?

No drivers were members of any such group.

In relation to normal practice throughout the year, which of the following ranks or locations would you normally work from at different times of day?

Hackney Carriage Drivers

Trackiney Garriage Brivers	Morning	Afternoon	Evening	Late	Night
	7:00 -	(12:00 –	(18:00 –	evening	(23:00 -
	12:00)	18:00)	21:00)	(21:00 -	07:00)
				23:00)	
King Street	71%	71%	57%	43%	43%
High Street	57%	57%	71%	57%	43%
Barker Road	0%	0%	0%	0%	0%
Pudding Lane	0%	0%	0%	0%	0%
St. Faith's Street	0%	0%	0%	0%	0%
Earl Street	0%	14%	0%	0%	0%
Maidstone East Railway	29%	29%	43%	29%	43%
Station					
Week Street (outside	0%	0%	0%	0%	0%
County Hall)					
Bottom of High Street				14%	

The Hackney Carriage trade tends to focus on one or two ranks or locations at certain times of day, leaving other ranks unattended. Some ranks are rarely or never served by Hackney Carriages. Can you suggest any reasons that some ranks are not used and any measures which may be implemented to improve service at these ranks?

All the respondents felt that there was no demand at the ranks, other than High Street, King Street and Maidstone East railway station. There were often vehicles parked on some of the other ranks, so they couldn't be used, even if there was customer demand.



Is there enough rank space in Maidstone Borough?

	Hackney Drivers	Don't normally drive	I am involved in the trade but don't normally drive a licensed vehicle
Yes	14%	100%	100%
No	86%		

Do you think new ranks are required?

	Hackney Drivers	Don't normally drive	I am involved in the trade but don't normally drive a licensed vehicle
Yes	29%		
No	71%	100%	100%

Suggestions were made for new ranks on The High Street, Hospitals, Hazlitt theatre and the bottom of Gabriel's Hill

Are there any ranks in Maidstone Borough which need more space?

	Hackney Drivers	Don't normally drive	I am involved in the trade but don't normally drive a licensed vehicle
Yes	71%	100%	
No	29%	0%	100%

The most popular suggestion for more space was on King Street. Suggestions were also made for more space on High Street and Week Street.

Prior to reading this questionnaire, were you aware that Maidstone Borough enforces a numerical limit on the number of Hackney Carriages in Maidstone Borough?

	Hackney Drivers	Don't normally drive	I am involved in the trade but don't normally drive a licensed vehicle
Yes	86%	100%	100%
No	14%		



Did you drive a hackney carriage or private hire vehicle in Maidstone Borough, prior to the spread of Covid - 19?

All drivers indicated that they had driven hackney carriages prior to the spread of Covid-19.

How does demand for hires now compare with the level of demand prior to the spread of Covid-19?

	Hackney Drivers	Don't normally drive	I am involved in the trade but don't normally drive a licensed vehicle
There is less daytime	29%		0
demand and less night time			
demand now		0	
There is less daytime	14%		0
demand and similar level of			
night time demand now		0	
There is around the same	14%		0
level of daytime demand			
and less night time demand			
now		0	
There is around the same	43%		0
level of daytime demand			
and similar level of night			
time demand now		0	
more demand 24/7	0%	0	100%



How to the hours that you work as a licensed vehicle driver now compare with the hours that you worked prior to the spread of Covid -19? Please choose the answer which is most relevant to your circumstances.

0	Hackney Drivers	Don't normally drive	I am involved in the trade but don't normally drive a licensed vehicle
I work a different mix of day	14%		0%
and / or night time hours			
now and for more hours			
each week		0%	
I work the same or similar	71%		100%
mix of day and / or night			
time hours and for around			
the same number of hours			
each week		0%	
I work the same or similar	14%		0%
mix of day and / or night			
time hours and for more			
hours each week		0%	

Are there sufficient Private Hire Vehicles in Maidstone Borough to meet current levels of demand?

	Hackney Drivers	Don't normally drive	I am involved in the trade but don't normally drive a licensed vehicle
Yes, too many	29%		
Yes, generally sufficient	43%		
No, not during all periods			100%
No opinion	29%	100%	



Are there sufficient Hackney Carriages in Maidstone Borough to meet current levels of demand?

	Hackney Drivers	Don't normally drive	I am involved in the trade but don't normally drive a licensed vehicle
Yes, too many	86%7		
Yes, generally sufficient	14%		100%
No, not during all periods		100%	
No opinion			
Don't know			

Should Maidstone Borough Council remove the numerical limit on the number of Hackney Carriages?

	Hackney Drivers	Don't normally drive	I am involved in the trade but don't normally drive a licensed vehicle
Yes		100%	
No	100%		100%



Is the supply of wheelchair accessible Hackney Carriages adequate for the level of demand from wheelchair users?

	Hackney Drivers	Don't normally drive	I am involved in the trade but don't normally drive a licensed vehicle
Yes	100%		100%
No		100%	

Is the supply of wheelchair accessible Private Hire Vehicles adequate for the level of demand from wheelchair users?

	Hackney Drivers	Don't normally drive	I am involved in the trade but don't normally drive a licensed vehicle
Yes	86%	100%	
No			100%

If the limit on the number of Hackney Carriages in Maidstone Borough were increased, which, if any of the effects would occur?

	Hackney Drivers	Don't normally drive	I am involved in the trade but don't normally drive a licensed vehicle
More work for drivers	0%	100%	
Less work for drivers	100%		100%
A drop in standards	86%		100%
Standards would be improved		100%	
There would be safety implications	43%		
There would be enforcement implications	57%		
More revenue			
Less revenue	71%		
Exasperate shortage of Taxi Rank spaces and cause traffic congestion within Pedestrian Zone	14%		



Do you feel that any of the following factors limit the use if Hackney Carriages?

	Hackney Drivers	Don't normally drive	I am involved in the trade but don't normally drive a licensed vehicle
Use of mobile			
APPs for booking licensed vehicles	57%		100%
Use of mobile phones to call for private hire vehicles	43%		
Use of mobile APPs for booking licensed vehicles	57%		100%
Security	14%	100%	
Public transport alternative	14%	100%	
Use of mobile phones to call for private hire vehicles	43%		
Cost	29%		



Do any of the following issues need to be addressed?

	Hackney Drivers	Don't normally drive	I am involved in the trade but don't normally drive a licensed vehicle
Improve language skills	71%		100%
Customer service by 'some' drivers	14%		
Improve knowledge of the area	29%		
Increased driver training	14%		
Improve driver testing	14%		
Drivers association support	14%		
Make sure that new drivers have people skills	14%		

What features, facilities or improvements would do most to improve taxi ranks in Maidstone?

Toilet,
Drivers monthly news and updates.
Bigger signposts.
Proper taxi shelters

Is customer care adequate?

Yes 78% No 11% Maybe 11%

What improvements to customer care would have the largest beneficial effects for taxi drivers in Maidstone?

The following suggestions were received:
Customer care courses
Helping customers in and out of cabs with their shopping.
Need to Increase Hackney carriage vehicles
Lost property office.
Drivers get out of their car's and offering help.
Mobile app for ease of access to customers



Are any of the following criteria an issue for the licensed vehicle trade in Maidstone?

	Hackney Drivers	Don't normally drive	I am involved in the trade but don't normally drive a licensed vehicle
Increasing	86%	100%	100%
expense of fuel			
Lack of drivers	0%	0%	100%
Excessive working	29%	0%	0%
hours			
Congestion	43%	100%	0%
Private Hire	14%	0%	0%
minicabs driving			
within the			
Pedestrian Zone			
Environmental	29%	0%	0%
considerations			
Road works	14%	0%	0%

Would you welcome the provision of Taxi Marshalls at ranks?

	Hackney Drivers	Don't normally drive	I am involved in the trade but don't normally drive a licensed vehicle
Yes	57%		100%
No	43%	100%	
Don't know/no opinion	14%		

Suggested location for taxi marshals was on High Street at night.

Respondents were asked if they drove a vehicle which was used by more than one driver. The responses were as follows:

29% of Hackney Carriage drivers indicated that there were multiple drivers.

6.3 Other comments and inputs.

In addition to the questionnaire responses summarised above, which focussed on specific and numerical responses, drivers were also asked if there were any more comments that they would like to make.

Additional comments have been presented in this section.

The Hackney Carriage Trade has enough drivers but the Private Hire side is suffering. Many drivers can barely speak a word of English and could be more helpful to elderly customers.



Many Private Hire minicab vehicles completely remove their Plates to illegally ply for hire within the Pedestrian Zone. Private Hire vehicles are not allowed to enter the Pedestrian Zone by law but do so regularly to pick up fares illegally.

Because of Not Enough Hackney Carriage vehicles in Maidstone, some owners of the Hackney vehicle charging driver to rent the vehicle £400 a week, which is wrong, Even same type of vehicles to rent in London it costs for the driver only £240 a week. Also people always says there are not enough Hackney Carriage vehicles in Maidstone. for this reason They don't get taxi from the rank, So council should increase the Hackney carriage vehicles in Maidstone.

Saturday nights enforcement

It would better if, in the high street, there is a camera which operates day and at night time to prevent private cars coming into town. They cause safety concerns and congestion.

6.4 Non Trade Consultation

Views on the taxi trade and taxi services were sought from user groups, representing elderly and disabled groups, hotels and licensed premises, transport providers, police and other stakeholders that it was felt should be consulted.

The consultee groups and individuals were as follows:

Kent Primary Care Trust, Chamber of Commerce, Maidstone Disability Action Group, Maidstone Activity and Skills Group, Maidstone Mind, Citizens Advice Bureau, Age UK (Maidstone), SAGA, Involve, Maidstone Women's Centre, local Sheltered Housing Schemes and Care Homes, Arriva, Network Rail, Local bus and coach companies, .Council representatives for Transport, Roads and local businesses. Pubs, clubs and hotels were contacted by telephone. The businesses contacted were in a variety of locations from town centre locations to rural locations, within the licensing area.

Feedback was generated through a combination of, email and telephone contact.

Most hotels and licensed premises, within Maidstone town, indicated that they or their customers generally called one of the Private Hire Operators to book a vehicle, as opposed to specifically ordering Hackney Carriages. It was normally the case that customers made their own arrangements. Generally, respondents felt that there were licensed vehicles available for customers when required. Some felt that availability late at night was more limited than it used to be. But that there were always taxis available at the ranks on the High Street and Maidstone East station, even late at night.

Licensed premises in rural locations indicated that customers faced some difficulty obtaining a licensed vehicle at some times. This was attributed to rural location and the distance a vehicle would need to travel to pick up a fare. Hires are generally arranged in advance.



Supermarkets all had Freephone booking services available in the shop and had not indicated that they were aware that any customers ever faced difficulty hiring a licensed vehicle.

At the hospital, licensed vehicles could be hired through a Freephone service No difficulties were known.

Some issues were raised on behalf of elderly users, mobility impaired users or minority groups. These issues primarily related to the availability of licensed vehicles during 'school run' times in the morning and afternoon.

The cost of travel is a concern for some. However, availability was generally felt to be good for regular users, with the exception of periods in the mornings and afternoons when school contracts were undertaken by licensed vehicles.

Availability of wheelchair accessible vehicles was not raised as an issue. There is a preference by some elderly and mobility impaired users to use private hire saloon cars, rather than the larger wheelchair accessible vehicles, owing to boarding difficulties and comfort on the journey.

No Police response was received.

6.5 Summary of trade and stakeholder consultation

The Hackney Carriage trade appear to derive the majority of trade from rank hires, rather than pre-booked hire.

The some hackney carriages carry wheelchair passengers fairly regularly.

Responses from the trade agree with the rank survey results that there are effectively three active rank locations, these are King Street, High Street and Maidstone East Railway Station. No drivers acknowledged use of the layby at County Hall, despite evidence from the rank survey videos.

There was some corroboration of feedback that there is a shortage of drivers in Maidstone and some suggestion that the private hire vehicle fleet is more significantly affected by the driver shortage, than the hackney carriage fleet.



7 DETERMINATION OF UNMET DEMAND

7.1 Evaluation of unmet demand and its significance

It is first important to define our specific view about what constitutes unmet demand. Our definition is when a person turns up at a taxi rank and finds there is no vehicle there available for immediate hire. This can lead to a queue of people building up, some of who may walk off, whilst others will wait till a vehicle collects them. Later passengers may well arrive when there are vehicles there, but because of the queue will not obtain a vehicle immediately.

There are other instances where queues of passengers can be observed at taxi ranks. This can occur when the level of demand is such that it takes longer for vehicles to move up to waiting passengers than passengers can board and move away. This often occurs at railway stations but can also occur at other ranks where high levels of passenger arrivals occur. We do not consider this is unmet demand, but geometric delay and although we note this, it is not counted towards unmet demand being significant.

The industry standard index of the significance of unmet demand (ISUD) was initiated at the time of the introduction of section 16 of the 1985 Transport Act as a numeric and consistent way of evaluating unmet demand and its significance. The ISUD methodology was initially developed by a university and then adopted by one of the leading consultant groups undertaking the surveys made necessary to enable authorities to retain their limit on taxi vehicle numbers. The index has been developed and deepened over time to take into account various court challenges. It has now become accepted as the industry standard test of if identified unmet demand is significant.

The index is a statistical guide derived to evaluate if observed unmet demand is in fact significant. However, its basis is that early tests using first principles identified based on a moderate sample suggested that the level of index of 80 was the cut-off above which the index was in fact significant, and that unmet demand therefore was such that action was needed in terms of additional issue of plates to reduce the demand below this level, or a complete change of policy if it was felt appropriate. This level has been accepted as part of the industry standard. However, the index is not a strict determinant and care is needed in providing the input samples as well as interpreting the result provided. However, the index has various components which can also be used to understand what is happening in the rank-based and overall licensed vehicle market.

ISUD draws from several different parts of the study data. Each separate component of the index is designed to capture a part of the operation of the demand for taxis and reflect this numerically. Whilst the principal inputs are from the rank surveys, the measure of latent demand comes from the public on-street surveys, and any final decision about if identified unmet demand is significant, or in fact about the value of continuing the current policy of restricting vehicle numbers, must be taken fully in the context of a careful balance of all the evidence gathered during the survey process.



The present ISUD calculation has two components which both could be zero. In the case that either are zero, the overall index result is zero, which means they clearly demonstrate there is no unmet demand which is significant, even if other values are high.

The first component which can be zero is the proportion of daytime hours where people are observed to have to wait for a taxi to arrive. The level of wait used is when the average wait time for any passengers who have to wait for a taxi to arrive is greater than one minute. The industry definition of these hours varies, the main index user counts from 10:00 to 18:00 (i.e. eight hours ending at 17:59). The present index is clear that unmet demand cannot be significant if there are no such hours. The only rider on this component is that the sample of hours collected must include a fair element of such hours, and that if the value is non-zero, review of the potential effect of a wider sample needs to be considered.

The other component which could be zero is the test identifying the proportion of passengers which are travelling in any hour when the average passenger wait (for all passengers) in that hour is greater than one minute.

If both of these components are non-zero, then the remaining components of the index come into play. These are the peakiness factor, the seasonality factor, average passenger delay, and the latent demand factor.

Average passenger delay is the total amount of time waited by all passengers in the sample, divided by the total number of passengers observed who entered taxis.

The seasonality factor allows for the undertaking of rank survey work in periods which are not typical, although guidance is that such periods should normally be avoided if possible particularly as the impact of seasons may not just be on the level of passenger demand, but may also impact on the level of supply. This is particularly true in regard to if surveys are undertaken when schools are active or not.

Periods when schools are not active can lead to more taxi vehicles being available whilst they are not required for school contract work. Such periods can also reduce taxi demand with people away on holiday from the area. Generally, use of taxis is higher in December in the run-up to Christmas, but much lower in January, February and the parts of July and August when more people are likely to be on holiday. The factor tends to range from 0.8 for December (factoring high demand level impacts down) to 1.2 for January / February (inflating the values from low demand levels upwards).

There can be special cases where summer demand needs to be covered, although high peaks for tourist traffic use of taxis tend not to be so dominant at the current time, apart from in a few key tourist authorities.

The peakiness factor is generally either 1 (level demand generally) or 0.5 (demand has a high peak at one point during the week). This is used to allow for the difficulty of any transport system being able to meet high levels of peaking. It is rarely possible or practicable for example for any public transport system, or any road capacity, to be provided to cover a few hours a week.

The latent demand factor was added following a court case. It comes from asking people in the on-street questionnaires if they have ever given up waiting for a taxi



at a rank in any part of the area. This factor generally only affects the level of the index as it only ranges from 1.0 (no-one has given up) to 2.0 (everyone says they have). It is also important to check that people are quoting legitimate taxi rank waits as some, despite careful questioning, quote giving up waiting at home, which must be for a private hire vehicle (even if in taxi guise as there are few private homes with taxi ranks outside).

The ISUD index is the result of multiplying each of the components together and benchmarking this against the cut-off value of 80. Changes in the individual components of the index can also be illustrative. For example, the growth of daytime hour queueing can be an earlier sign of unmet demand developing than might be apparent from the proportion of people experiencing a queue particularly as the former element is based on any wait and not just that averaging over a minute. The change to a peaky demand profile can tend towards reducing the potential for unmet demand to be significant.

Finally, any ISUD value must be interpreted in the light of the sample used to feed it, as well as completely in the context of all other information gathered. Generally, the guide of the index will tend not to be overturned in regard to significant unmet demand being identified, but this cannot be assumed to be the case – the index is a guide and a part of the evidence and needs to be taken fully in context.

7.2 Calculation of ISUD variables

APD: The average delay is determined by calculating the total passenger delay as aggregate passenger delay minutes, then dividing by the total number of passengers, including those who did not suffer any delay. Factors are calculated as weekly equivalents by multiplying the Thursday results by 4 plus Friday, and Saturday data. The aggregate delays in passenger minutes was 2,531 minutes. If we divide by the total number of passengers observed, (4,234), the resultant average delay of 36 seconds equates to an APD value of 0.60 minutes. **APD = 0.60**

PF There was no sharp short term peak in demand on the days surveyed, which was several orders of magnitude greater than normal demand levels during other periods. Therefore the profile was deemed to be not highly peaked. **The PF value is 1.0**.

SSP Week day, daytime hours are deemed to be between 10.00 am and 6.00 pm. The data from Thursday and Friday observations was analysed to determine whether there were any occasions when passengers were delayed by more than one minute on average, at any rank. The calculated value was 7.9%., SSP value = 7.9

GID The percentage of taxi users travelling in hours where the average passenger delay exceeds one minute was assessed. The proportion of passengers travelling in hours when the average passenger wait for all passengers exceeded one minute was 10.4%. **GID = 10.4**

SF Due to the nature of these surveys it is not possible to collect information throughout an entire year to assess the effects of seasonality. Experience has suggested that taxi demand does exhibit a degree of seasonality



and this is allowed for by the inclusion of a seasonality factor. The factor is set at a level to ensure that a marginal decision either way obtained in an "untypical" month will be reversed. This factor typically takes a value of 1 for surveys conducted in September to November and March to June, i.e. "typical" months. It takes a value of 1.2 for surveys conducted in January and February and the longer school holidays, where low demand the absence of contract work will bias the results in favour of the Hackney trade, and a value of 0.8 for surveys conducted in December during the pre-Christmas rush of activity. For this study, a factor of 1.0 is assumed. **SF = 1.0**

Latent Demand Factor. This is derived from the public attitude interview survey results and provides a measure of the proportion of the public who have given up trying to obtain a taxi at either a rank or by flagging down. It is measured as 1+ proportion giving up waiting. The inclusion of this factor is a response to the latest DfT guidance requiring an estimate of latent demand. The latent demand factor was derived from face to face surveys and through the online surveys. The results from the face to face surveys are normally treated as the more robust indicator of latent demand. However, it is prudent to also consider the latent demand value obtained from the online survey as a sensitivity test.

The latent demand value obtained from the online surveys was 38%

LDF = 1.38

The ISUD value was calculated as follows, using the variables derived for this study.

 $ISUD = APD \times PF \times SSP \times GID \times SF \times LDF$

 $ISUD = 0.60 \times 1.0 \times 7.9 \times 10.4 \times 1.0 \times 1.38 = 68.0$

Where the ISUD value is less than 80, it is generally considered to be an indicator that there is no unmet demand for taxis which is significant. The ISUD result indicates that there is no significant unmet demand.

7.3 Consideration of wider factors.

The ISUD value of is an indicator that there is some unmet demand. However the value falls below the level which would suggest that the level of unmet demand is significant. However, this should not be taken in isolation. Other available evidence should also be considered.

There was relatively little passenger queuing observed, except on Saturday night.

There were complaints regarding availability. These complaints indicated that there was limited availability late at night on Saturday night and during school run times. This feedback corroborates the information from the rank surveys.

The online indication of latent unmet demand related principally to late night availability at the High Street rank. Examples of periods when passengers had to wait, were captured during the rank surveys. There was no indication from stakeholder or public consultation, that there were any other factors which would suggest that the level of unmet demand is higher than that observed and assessed within the ISUD assessment.

The calculated ISUD value and lack of significant passenger queueing outside the Saturday night peak, suggests that there is **no significant unmet demand.**



8 MYSTERY SHOPPER SURVEY

8.1 Background

A mystery shopper survey was commissioned as part of the Maidstone Hackney Carriage Unmet Demand Survey. The mystery shopper survey was undertaken in June 2022. The survey consisted of an able bodied mystery shopper survey, undertaking short distance trips and guide dog user test purchases and attempts to hire private hire vehicles without being pre-booked.

Short distance journey mystery shopper surveys

Two surveyors undertook the majority of the mystery shopper test purchases. An additional surveyor, a guide dog user, assisted with the guide dog test purchases. The test purchases were undertaken at a variety of times of day, to test service during day time and at night. It is important to avoid alerting the trade that a mystery shopping survey is being undertaken, in order to sample normal levels of service. If drivers on a rank spot the same person or people undertaking multiple trips over a short period of time, then they may wonder why. If the observation is discussed with other drivers, they may be alerted to a potential mystery shopper survey. In order to mitigate the risk of surveyors being recognised or remembered, test purchases were spread amongst different ranks. In Maidstone, there are three ranks in effective operation for the majority of the time. This feature presented some additional logistical challenges

When test purchases were undertaken the Hackney Carriage vehicle license number was recorded and used to check whether the same Hackney Carriage was present at the rank for subsequent test purchases. By avoiding undertaking a test purchase when a previously sampled Hackney Carriage was present on the rank, close to the first position on the rank, the risk of raising suspicion was mitigated. On occasions when previously surveyed Hackney Carriages were further back on the rank, the risk was judged to be low and sample purchases undertaken.

A total of thirty-five test purchases were made. A common feature to most of the purchases was that the driver number was not visible to the passenger.

One of the purposes of undertaking short distance test purchases, is to test for refusals to accept the fare. Refusals can occur if drivers have been waiting for extended periods at the rank and the prospect of a small fare as reward for the long wait, is unattractive. However, licensing conditions do not allow drivers to pick and choose such a fare purely on the grounds of the value of the fare.

The majority of hires were conducted as one would hope, with good levels of service. The drivers engaged with the surveyors satisfactorily and checked the location of the destinations given, as appropriate.

For some of the hires, drivers pointed out that the destination was a short distance away, with the implication that the passenger could just walk. Some drivers did appear to be grumpy with accepting a short distance fare. These drivers were very much in the minority.



One driver refused to take the surveyor on a short distance journey. The passenger was passed on to the next driver in the queue at the rank. The second driver on the rank accepted the fare. However, upon arrival, the fare shown on the meter was £4.20. The driver refused to give change from £5, stating that the "minimum fare was £5".

All journeys with a guide dog were completed successfully and all drivers were helpful with boarding the blind passenger and dog.

Throughout the surveys, the surveyors were on the lookout for private hire vehicles waiting at the side of the road, or in car parks, which could be approached for a hire attempt. Throughout the surveys, any private hire vehicles seen, moved on to the next hire, immediately after dropping off passengers. So, no private hire vehicles were approached.

8.2 Summary

Almost all of the sample hires were as one would hope to encounter. The single issue which affects all of the hires undertaken, was the lack of visibility of the driver number in each vehicle. In some licensing areas, the driver number is displayed in the vehicle as a copy of the driver's badge, with photograph. In such areas, vehicles with multiple drivers display multiple badges. There may be a case in Maidstone for introducing a practice that copy driver badges are displayed in a position visible to the passengers.

The two notable hires were one driver refusing a short distance hire and another driver who over charged for a trip.



9 RESPONSES TO DFT BEST PRACTICE GUIDANCE 2010

Annex A of the Best Practice Guidance (BPG) provides a list of useful questions to help assess the issue of quantity controls of Hackney Carriage licences. This chapter takes the form of a response to each question based on the evidence identified earlier in this report. BPG questions are shown in bold italic with responses following in normal type.

Have you considered the Government's view that quantity control should be removed unless a specific case that such controls benefit the consumer can be made?

This report has considered benefits which the retention of quantity control can provide.

Have you recently reviewed the need for your policy of quantity controls? Yes, this report forms a review of the need for the policy of quantity control of hackney carriages at this point in time in the Maidstone Borough Council area.

What form did the review of your policy of quantity controls take?

This current review follows the DfT Best Practise Guidance April 2010 in undertaking a full review of the current situation in regard to the policy towards hackney carriage vehicle limits. It includes:

- A review of the background policies of the Council
- A rank survey program to identify current demand and supply
- Public consultation with people in the streets of Maidstone
- Stakeholder consultation with all groups recommended by the DfT
- Best Practise Guidance as far as people were available and willing to comment.
- Trade consultation with representatives of the trade

Who was involved in the review?

This review was included direct discussion with the following respondents:

- Representatives of elderly and disabled groups,
- Representatives of minority groups
- Hotels and licensed premises.
- Transport providers,
- Police,
- Local supermarkets
- Council department representatives.

What decision was reached about retaining or removing quantity controls? The decision regarding quantity controls is the subject of the final chapter of this report and is a matter for decision by the committee appointed to make such decisions on behalf of the Council.

Are you satisfied that your policy justifies restricting entry to the trade?

The survey provides some justification for restricting entry and this forms part of the collection of material which is considered when deciding whether to retain a limit.

Are you satisfied that quantity controls do not:



- Reduce the availability of taxis
- Increase waiting times for consumers
- Reduce choice and safety for consumers

At the present time, there is a good availability of hackney carriages in the Borough, for the majority of time. Demand exceeds supply for relatively brief periods within the context of overall demand.

What special circumstances justify retention of quantity controls?

The present operation adequately meets the needs of the majority of travellers requiring their service in the area.

How does your policy benefit consumers, particularly in remote rural areas? A small proportion of Maidstone Borough can be classified as rural. However, none of these locations have taxi ranks and all tend to be served by private hire operations. Therefore, service in rural areas is generally unaffected by the policy relating to limiting hackney carriage numbers.

How does your policy benefit the trade?

Retention of a limit would retain some added value of having a hackney carriage vehicle licence which would, in turn, encourage some investment in the trade. Removal of the limit could result in more part time working in the trade and fewer experienced professional drivers working in the trade.

If you have a local accessibility policy, how does this fit with restricting taxi licences?

We are not aware of any local accessibility policy, and current evidence suggests the demand for wheel chair accessible vehicles is effectively catered for by the current Hackney Carriage fleet which is fully wheel chair accessible and capable of carrying the majority of wheelchair types in common usage.

When did you last assess unmet demand?

Unmet demand has been regularly reviewed, with this study preceded by earlier surveys.

How is your taxi limit assessed?

In this and all previous studies the limit has been assessed using industry standard techniques.

Have you considered latent demand, ie potential customers who would use taxis if more were available, but currently do not?
Yes.

Are you satisfied that your limit is set at the correct level?

This is a matter for decision by the Council committee based on evidence presented in the 2016 unmet demand survey. The results of the survey suggest that the current limit is sufficient to cater for demand at most times.

How does the need for adequate taxi ranks affect your policy of quantity controls?

The availability of rank space does not dictate the level of the limit applied, nor whether a limit should be retained.



When consulting, have you included all those working in the market, consumer and passenger (including disabled groups), groups which represent those passengers with special needs, local interest groups, eg hospitals or visitor attractions, the police, a wide range of transport stakeholders, eg rail/bus/coach providers and traffic managers? Yes, all appropriate consultees have been taken into account.

Do you receive representations about taxi availability?No

What is the level of service currently available to consumers including other public transport modes?

At the present time, rail, bus and licensed vehicle services in the area are generally considered to be good.



10 CONCLUSIONS AND RECOMMENDATIONS

10.1 Unmet demand

Analysis of the taxi rank survey data and consultation data indicate that there are normally sufficient Hackney Carriages available to cater for demand during most periods. Whilst there was some passenger queuing observed at various times this was not sufficient, in the context of all passenger volumes in a week, to be deemed significant.

The level of unmet demand is not significant, with respect to the ISUD index calculation.

10.2 Trade feedback

A concern voiced by the trade related to available space on the King Street rank.

Relatively few issues were raised by the trade, when compared with other surveys in other areas.

10.3 Public and stakeholder consultation issues

In general, the public and stakeholders appear to be largely content with Hackney Carriage services, with the proviso that there was limited availability at times. Comments were received highlighting both good and bad attributes associated with the trade.

There was some feedback indicating that public consultation respondents had experienced refusals by drivers to undertake short distance hires. This was corroborated by the test purchases undertaken, which sampled one refusal and one over charging incident, which lends corroborative support to related feedback from the public.

Some members of the public felt that operation of Uber or a similar online licensed vehicle operator would provide additional availability of licensed vehicles at peak times and provide cheaper fares. It would appear that some members of the public felt that Uber were not allowed to operate in Maidstone. It is understood that there is no restriction for Uber operating in Maidstone, should they choose to do so and become suitably licensed. Uber and other operators, rely on the availability of licensed vehicle drivers to operate licensed vehicles. It is likely that Uber and others would face the same limitations as other licensed vehicles operators, currently operating in Maidstone, when seeking licensed vehicle drivers to join their systems.

When considering the public feedback, it is worth clarifying that all licensed vehicles are operated as commercial enterprises. There is a perception by some members of the public that licensed vehicles are operated by the local authority, who should be able to determine when and where (within the licensing area) licensed vehicles should operate. However, the business owners and drivers determine where and when they operate and the local authority have no direct influence on where and when licensed vehicles are operated.



10.4 Recommendations

Whilst there is evidence of some unmet demand, the level of unmet demand is below the level which would be significant. Therefore, the survey has concluded that there is **no significant unmet demand** for Hackney Carriages in Maidstone.

There is adequate spare capacity in the fleet to cater for short term fluctuations in demand, such as bank holidays and end of month weekends. There is adequate capacity in the fleet to cater for further growth in demand should it occur.

Driver shortages, particularly amongst private hire businesses, is likely to limit the capacity of private hire vehicles to meet peak demand for pre-booked hires. Consequently, unmet private hire demand is likely to have spilled over to hackney carriage demand at the ranks. Over time, it is likely that private hire driver numbers will increase and private hire capacity will increase. This is likely to take some demand away from rank based hires in the future.

Not all of the Hackney Carriage fleet are actively seeking hires solely from the ranks. Some rely on other sources of hires to supplement income. There is not sufficient demand from the ranks to sustain the whole existing Hackney Carriage fleet solely from rank based hires.

There is no significant unmet demand. Therefore, there is no compelling need to increase the number of Hackney Carriage Licences, on the basis of public benefit.

On this basis the authority has discretion in its hackney licensing policy and may either:

- Maintain the current limit
- Issue any number of additional plates as it sees fit.
- Remove the numerical limit

Licensing

10th November 2022

Licence Fees and Charges 2023/2024

Timetable				
Meeting	Date			
Licensing Committee	10 th November 2022			
Executive/Lead Member on the Executive for (Portfolio Name) (select correct option)	N/A			

Will this be a Key Decision?	No
Urgency	Not Applicable
Final Decision-Maker	Licensing Committee
Lead Head of Service	John Littlemore, Head of Housing and Community Services
Lead Officer and Report Author	Lorraine Neale
Classification	Public
Wards affected	AII

Executive Summary

The authority is required to review the fees set for the administration of the Town Police Clauses Act 1847, Local Government (Miscellaneous Provisions) Act 1976, Local Government (Miscellaneous Provisions) Act 1982, The Gambling Act 2005 and The Scrap Metal Dealers Act 2013. This ensures the Council complies with its statutory duty and the licensing of these regimes is self-financing, in accordance with the Council's Medium Term Financial Strategy.

Purpose of Report

To seek Member approval of the licence fees and charges for the financial year 2022/23 where the Council has discretion over the level of fee as set out at **2.6**, **2.7**, **2.9**, **2.11**, **2.13**, **2.14** and **2.15** of the report for implementation on 1 April 2023.

This report makes the following recommendations to the Committee

- 1. That the fee levels as set out at **2.7**, **2.9**, **2.11**, **2.13**, **2.14** and **2.15** of the report for implementation on 1 April 2023, be approved; and
- 2. That the fee level as set out at **2.6** of the report for implementation on 1 April 2023 be approved, with any consultation responses received to be presented to the committee for consideration before that fees implementation

Licence Fees and Charges 2023/2024

1. CROSS-CUTTING ISSUES AND IMPLICATIONS

Issue	Implications	Sign-off	
Impact on Corporate Priorities	rporate		
Cross Cutting Objectives	 The four cross-cutting objectives are: Heritage is Respected Health Inequalities are Addressed and Reduced Deprivation and Social Mobility is Improved Biodiversity and Environmental Sustainability is respected The report recommendations do not materially impact on the achievement of the crosscutting objectives 	Senior Licensing Officer	
Risk Management	Refer to paragraph 5.1 and 5.2 of the report'	Senior Licensing Officer	
Financial	 The proposals set out in the recommendation are all within already approved budgetary headings and so need no new funding for implementation. 	Senior Licensing Officer	
Staffing	 We will deliver the recommendations with our current staffing. 	Senior Licensing Officer	
Legal	Should parts of industry believe the Authority's fees are at a level which is	Legal Team	

	greater than the costs of the statutory functions then it would be open to them to undertake judicial review proceedings. Should this arise, the authority would need to evidence how it arrived at the fee levels to demonstrate that they have been calculated on a cost recovery basis only.	
Information Governance	The recommendations do not impact personal information (as defined in UK GDPR and Data Protection Act 2018) the Council Processes.	Senior Licensing Officer
Equalities	The recommendations do not propose a change in service therefore will not require an equalities impact assessment	Equalities & Communities Officer
Public Health	 We recognise that the recommendations will not negatively impact on population health or that of individuals. 	Senior Licensing Officer
Crime and Disorder	There is no impact on crime and disorder in accepting the recommendations of the report	Senior Licensing Officer
Procurement	Not applicable	Senior Licensing Officer
Biodiversity and Climate Change	The implications of this report on biodiversity and climate change have been considered and are incentives for electric vehicles should be considered as part of the fees structure to encourage EV usage by the taxi trade.	Biodiversity and Climate Change Manager

2. INTRODUCTION AND BACKGROUND

- 2.1 The Council's fees and charges are reviewed on an annual basis as part of the budget setting process. The individual licence, consents and permits fees are calculated to recover the cost of issuing the licence, consent or permit and ensuring compliance with the requirements of the relevant legislation. There are other Licences issued by the Licensing Department where the fees are set by statute and are fixed or are within parameters and these cannot be changed, these are Licensing Act 2003 fees and some Gambling fees such as Lotteries and permits.
- 2.2 The fees that the Council can set were subject to a robust review in 2016 where each licence type was examined and calculated by examining the time it takes

to carry out the various tasks in processing each type of application and who in the authority was likely to carry each action out. The hourly rates of staff were fed into a spreadsheet (originally produced by LACORS) to calculate costs for each type of activity.

2.3 There has been no significant change in the time taken or the various tasks required to produce the majority of licenses, consents or permits since 2016. The figures for the last 3 financial years for Taxi Licensing show an income deficit of £6252 for 2019 – 2020 which is acceptable, an Income deficit of £57071 for 2020 – 2021 which was deemed an exceptional year and we were not obliged to recover the loss and an income deficit of £4600 for 2021 -2022 which is acceptable.

For the current financial for the period April 2022 – September 2022 there is currently a slight surplus of £600, it was anticipated that there would be an increase in income once the trade began to recover and new drivers started to enter the industry.

Based on current information especially for Taxis we know that in the years prior to the pandemic and up to the financial year 2019 – 2020 it was demonstrated that the service recovered its costs and did not make a surplus, it appears that the service is on course to recover it's cost for 2022 -2023. Usually it is recommended that we apply the 2% inflationary increase to all fees (in line with this Council's Medium Term Financial Strategy 2020/21 – 2025/26 which allows consideration of overall inflation assumptions (the RPI for 2023 is higher at 3.1%). However the partnership costs for 2023/24 for Maidstone are set to increase by 5% and that is reflected in the majority of the fees, however some fees such as driver testing, unmet demand survey, taxi monitor maintenance and street trading do not have any partnership input so have been increased by 2% (all fees may have been rounded up or down).

2.4 Members are asked to consider the proposals for increases to the fees and charges for which this Committee is responsible for reviewing at a local level.

Proposed Fees

Taxis and Private Hire Fees and Charges

There is a Legal Requirement to publish a Public Notice to advertise proposed variations to Hackney Carriage and Private Hire licence fees

- 2.5 Officers from the licensing department will email those Hackney Carriage Proprietors, Private Hire Operators and Drivers where we have their email addresses after this Licensing Committee meeting to give them the opportunity to make representation. A Notice will also be placed in a local paper and will be available on the Council's website.
- 2.6 Proposed Hackney Carriage and Private Hire Licensing fees from 1 April 2023 are:

	Current Fees	Proposed Fees
Knowledge test	£35 per test	£36
EQUO online test	£66	£67
Hackney Carriage Drive	er and Dual (Hackney &	Private Hire) Driver
Licence		
On initial application	£ 337.50 for three	£ 353 for three years
	(this includes £24 towards the Demand Survey & £8.50 for maintenance of TV monitor)	(this includes £24.50 towards the Demand Survey & £8.50 for maintenance of TV monitor)
	£140.50 for one year	£145 for one year
Disclosure Barring Service search fee	£38 every one or three years depending on licence (or £13 per year if they sign up to the online service)	£38 every one or three years depending on licence (or £13 per year if they sign up to the online service)
Total (including DBS	£377.50 for three	£390 for three years
fee)	years	£183 for one year
	£180.50 for one year	60446
On renewal	£329 for three years	£344 for three years
	(this includes £24 towards the Demand Survey & £8.50 for maintenance of TV monitor)	(this includes £24.50 towards the Demand Survey & £8.50 for maintenance of TV monitor)
	£122 for one year (due to age or medical)	£127 for one year (due to age or medical)
Disclosure Barring Service search fee	£38 every one or three years depending on licence (or £13 per year if they sign up to the online service)	£38 every one or three years depending on licence (or £13 per year if they sign up to the online service)
Total (including DBS	£367 for three years	£382 for three years
fee)	£160 for one year	£165 for one year
Private Hire Driver Lice		
On initial application	£258 for three years	£271 for three years
	£155 for one year	£163 for one year
Disclosure Barring Service search fee	£38 every one or three years depending on	£38 every one or three years depending on licence

	Current Fees	Proposed Fees
	licence (or £13 per year if they sign up to the online service)	(or £13 per year if they sign up to the online service)
Total (including DBS	£296 for three years	£309 for three years
fee)	£193 for one year	£201 for one year
On renewal	£253 for three years	£266 for three years
	£136 for one year (due to age or medical)	£143 for one year (due to age or medical)
Disclosure Barring Service search fee	£38 every one or three years depending on licence (or £13 per year if they sign up to the online service)	£38 every one or three years depending on licence (or £13 per year if they sign up to the online service)
Total (including DBS	£291 for three years	£304 for three years
fee)	£174 for one year	£181 for one year
Hackney Carriage Vehic	cle Licence	
New & Renewal	£312.50 for one year	£327 for one year
	(this includes £24.00 towards the Demand Survey & £8.50 for maintenance of TV monitor)	(this includes £24.50 towards the Demand Survey & £8.50 for maintenance of TV monitor)
Private Hire Vehicle Lic	<u>ence</u>	
New & Renewal	£288 for one year	£302 for one year
Private Hire Operator L	<u>icence</u>	
5 year licence – Initial application	£526 for five years	£552 for five years
5 year licence - Renewal	£440 for five years	£462 for five years
3 year licence – Initial application	£368 for three years	£386 for three years
3 year licence - Renewal	£298 for three years	£313 for three years
1 year licence – Initial application	£212 for one year	£223 for one year
1 year licence - Renewal	£140 for one year	£147 for one year
Other Costs		
Change of ownership of licensed vehicle	£75.50	£79

	Current Fees	Proposed Fees
Replace external vehicle plate	£25	£26
Replace driver badge	£11.50	£12
Replace internal plate holder	£1.75	£2
Copy of existing paper licence	£12.50	£13
Change of address details for a replacement licence	£12.50	£13
Change of name for a vehicle or operator licence	£12.50	£13
Change of name and address for a driver badge	£23	£24
Vehicle exemption certificate or general administration fee which will include any additional DBS checks required for drivers not signed up to the DBS online checking service.	£49	£51

Gambling Act 2005

2.7The maximum levels have been included in the table in brackets for comparison purposes. The previous year's fees are printed in italics for your information. The proposed fees are in bold and those cells that are shaded in the body of the table are where we have reached the maximum fee level that may be set.

* Fees not adjusted as they are no Casinos in Maidstone so not applicable

Premises Type	New Application			Annual Fee			
		£		£			
Existing Casinos		n/a			n/a		
*New Small Casino	*8000	(8,000)	8000	*4759	(5000)	<i>4759</i>	
*New Large Casino	*9857	(10,000)	9857	*7694	(1000 0)	7694	
Bingo Club	3258	(3500)	3103	924	(1000)	880	
Betting Premises (excluding Tracks)	3000	(3000)	3000	600	(600)	600	
Tracks	1997	(2500)	1902	924	(1000)	880	

87

Family Ente	ertainmen	t	1997	(20	000)	19	02	746	5 (750)	711
Adult Gamii	ng Centre		1997	(20	000)	19	02	<i>750 (750)</i>		750)	750
Temporary	Use Notic	е	262	(5	00)	25	50	70 N/A		•	
	Applicati on to Vary	Applic on t Transf	o on	for e- tate	Applie on fo Provi na State nt	or sio I me	Lice App io (pro on Stat er hold	licat n ovisi al em nt	Cop Licen		Notificati on of Change
	£	£	£		£		£		£		£
Existing Casinos	n/a	n/a	n/	'a	n/a	3	n/	'a	n/a)	n/a)
New Small Casino *	4000 (4000) <i>4000</i>	179: (1800 <i>176</i> :	(180	00)	800 (800 <i>800</i>	0)	(30) (29)	00)	13 (25 <i>13</i>)	30 (50) 29
New Large Casino *	4677 (5000) <i>4585</i>	2150 (2150 <i>215</i> 0) (21	50)	984 (1000 <i>964</i>	00)	44 (50)	00)	13 (25 <i>13</i>)	30 (50) <i>29</i>
Bingo Club	1750 (1750) <i>1750</i>	1200 (1200 1200) (12	00)	259 (350 <i>247</i>	0)	12 (12 12	00)	14 (25 <i>13.</i>)	32 (50) <i>30.5</i>
Betting Premises (excludin g tracks)	1500 (1500) <i>1500</i>	1200 (1200 1200) (12	00)	203 (300 <i>193</i>	0)	12 (12) 12	00)	14 (25 <i>13.</i>)	32 (50) <i>30.5</i>
Tracks	1250 (1250) <i>1250</i>	950 (950 <i>950</i>) (12	00)	222 (250 <i>2116</i>	0)	95 (95 <i>95</i>	50)	14 (25 <i>13.</i>)	32 (50) <i>30.5</i>
Family Entertain ment Centres	1000 (1000) 1000	950 (950 <i>950</i>)) (95	50)	202 (200 193	0)	95 (95	50)	14 (25 <i>13.</i>)	32 (50) <i>30.5</i>
Adult Gaming Centre	1000 (1000) 1000	1200 (1200 1200)) (95	50)	202 (200 <i>193</i>	0)	12 (12 12	00)	14 (25 <i>13.</i>)	32 (50) <i>30.5</i>
Temporar y Use Notice	n/a	n/a	n/	'a	n/a	a	n/	'a	14 (25 <i>13.</i> .)	32 (50) <i>30.5</i>

Scrap Metal Dealers Act 2013

2.8 In setting a fee, the authority must have regard to any guidance issued by the Secretary of State, the proposed fees were originally calculated using that Guidance and the proposed fees raised by the 5% inflation increase.

2.9

	Current Fee	Proposed Fee
Maidstone Borough Council		
Site licence – grant	£500	£525
Site licence – renewal	£424	£445
Collector's licence – grant or renewal	£305	£320
Minor administrative change to licence	£33	£35
Variation - change of site manager	£178.50	£187
Variation from collector to site licence	217	228
Variation from site to collector licence	£142	£149

Sexual Entertainment Venue fees

2.10 The authority is required to review the fees set for the administration of the Local Government (Miscellaneous Provisions) Act 1982. This ensures the Council complies with its statutory duty and that the licensing of Sexual Entertainment Venue premises is self-financing, in accordance with the Council's Medium Term Financial Plan

2.11

	Current Fee	Proposed Fee
Maidstone Borough Council		
New Licence Application	£4655.50	£4888
Renewal Licence Application	£4655.50	£4888
Transfer of Licence	£2273.50	£2387

Boats and Boatmen

2.12 The authority is required to review the fees set for the administration of the Public Health Acts Amendment Act 1907 and Local Government, Planning and Land Act 1980. This ensures the Council complies with its statutory

duty and that the licensing of Boats and Boatmen is self-financing, in accordance with the Council's Medium Term Financial Plan

2.13

	Current Fee	Proposed Fee
Maidstone Borough Council		
Pleasure Boats (New & Renewal)	£137	£144
Row Boats (New & Renewal)	£28	£29
Boatmen (New & Renewal)	£16.50	£17

Street Trading

2.14 The authority is required to review the fees set for the administration of the Local Government (Miscellaneous Provisions) Act 1982. This ensures the Council complies with its statutory duty and that the authorisation of Street Trading is self-financing, in accordance with the Council's Medium Term

	Current Fee	Proposed Fee
Maidstone Borough Council		
Consultation application	£153	£156
fee (applies to full year		
applications only)		
Up to 12 trading days	£33	£34
New only (on grant)		
Full year consent	£260	£265
(New & Renewal) (on		
grant)		
Additional assistants	£51	£52
(checks and badges)		
Additional change	£51	£52
(additional products)		
Copy/replacement Licence	£12.50	£13
Copy/replacement Badge	£12.50	£13

2.15 Licensing Act 2003 & Gambling Act 2005 PRE-APPLICATION ADVICE

	Current 2022/2023	Proposed 2023/2024
Small Application - Up to one hour of advice regarding small licence applications, Excludes events – see below	£68	£71
Medium Application - Up to 2 hours advice for medium size applications including a site visit	£144	£151

Excludes event – see below		
Large Application- Up to 4 hours advice for large applications including multiple (if necessary) site visits Excludes events – see below	£268	£281
Events up to 1000 capacity: Category A - up to 3 hours advice for extralarge public events includes the cost of specialist officers and site visits	£368	£386
Events between 1001 and up to 1999 capacity - Category B – up to 7 hours advice for extra-large public events includes the cost of specialist officers and site visits	£518	£544
Events between 2000 and up to 4999 capacity – Category C – up to up to 14 hours advice for extra-large public events includes the cost of specialist officers and site visits	£718	£754
Extra-large events - 5000 people or more - Category D - up to 21 hours advice for extra-large public events includes the cost of specialist officers and site visits	£1068	£1121

3. AVAILABLE OPTIONS

3.1 Option 1 - Members approve the inflationary increase fees as set at 2.6, 2.7, 2.9, 2.11, 2.13, 2.14 and 2.15.

In accordance with legislative requirements the fees at 2.6 will be published in a local newspaper and displayed on the Councils website. If any representations are received, these will be reported to the Committee at the next available meeting for further consideration.

- 3.2 Option 2 Members may decide to leave the fee levels as they are and not apply an inflationary increase to cover the full cost of delivering the licensing function. This would mean there would be a shortfall in income against the budget set for the function. Authorities cannot make a profit from the system and must ring-fence income from licensing fees so that any surplus or deficit is carried forward to the next year's budget, any surplus in one area cannot be used to subsidise a shortfall in another.
- 3.3 Option 3 Members may require a fee higher than the cost of delivering the service. However, the fee is statutorily required to be reasonable and case law indicates that compliance with the EU Services Directive and Regulations requires that only the cost of administering the application and monitoring

compliance be included in the fee. If the Council were to exceed this without justification it may be subject to challenge.

4. PREFERRED OPTION AND REASONS FOR RECOMMENDATIONS

4.1 Option 1 as contained within point 3.1 above, to approve the proposed inflationary fee increases as set out at **2.6**, **2.7**, **2.9**, **2.11**, **2.13**, **2.14** and **2.15** of the report to ensure that the fee income reflects the cost of providing the service.

5. RISK

- 5.1 The risk is reduced by accepting preferred option 1
- 5.2 If the fees are set to high then there is a risk that we could be challenged as an Authority.
- 5.3 If the fees are set to low there is the risk we will not cover the cost of delivering the service incurring a deficit.

6. CONSULTATION RESULTS AND PREVIOUS COMMITTEE FEEDBACK

- 6.1 As outlined above in point 3.1 of the report, if agreed, the fees set out at 2.6 are subject to consultation and any responses from consultation will be brought to a future Licensing Committee for consideration before adopting these fees.
- 6.2 The fees set out at **2.7**, **2.9**, **2.11**, **2.13**, **2.14** and **2.15** are not subject to consultation

7. NEXT STEPS: COMMUNICATION AND IMPLEMENTATION OF THE DECISION

7.1 The fees will be charged with respect to new, existing and renewal applications from 1 April 2023 and published on our website.

8. REPORT APPENDICES

N/A

9. BACKGROUND PAPERS